Verizon **2025 Product Ordering Guide**

Issue 1.1

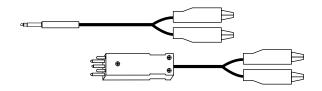


Provided By:

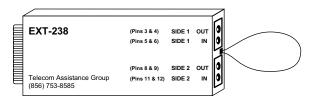


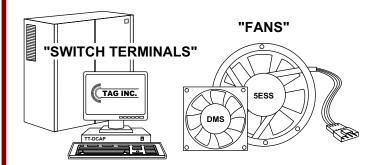
The "Cord Company" and more . . .

"TEST CORDS & ADAPTERS"



"TEST BOARDS & STREAKER CARDS"





"NEBS CERTIFIED SOLID STATE SCSI DRIVES"



www.tagcords.com

856-753-8585

| FEATURES / APPLICATION | PART# | DESCRIPTION |
|--|--------------------------------|---|
| "The SLICK CORD", (2') Dual Purpose cord for Series 5 / SLC 2000 and / or SLC-96 / DISC*S faceplate access | 4003956 VZ ID # 1100 7835 | "SLICK CORD" Series 5 SLC-96 |
| SLC-96 Line Adapter • Hollow post access to Odd / Even Channels at faceplate of SLC-96 / DISC*S channel units | 400396-2 VZ ID # 1100 7836 | SLC-96 LINE ADAPTER SLC-96 |
| SLC Series 5 Test Cord, (1') • Dial tone access at faceplate of Series 5 or SLC 2000 | 400395-2 VZ ID # 1100 7834 | SLC SERIES 5 TEST CORD Series 5 SLC 2000 |
| SLC-96 Line Adapter to Alligator Clips, (1') Use at faceplate or SLC-96 or DISC*S channel units to get dial tone access Easy alligator connection to butt-sets | 400396-2A VZ ID # 1100 7837 | SLC-96 LINE ADAPTER to ALLIGATORS TAGING. SLC-96 |
| SLC-96 Looping Plug • Loops SLC-96 circuits at the LIU payright © 2023 by Telecom Assistance Group, Inc. | 400396L VZ ID # 8702 8112 | SLC-96 LOOPING PLUG 2023 Verizon ID\Master\01vz r24.dsf (06/29/23) |

| FEATURES / APPLICATION | PART# | VZ ID# | DESCRIPTION |
|--|----------------------|----------------|--------------------------|
| Bantam to Bantam - Red, (6') | 400210RD | 1104 3640 | BANTAM to BANTAM - RED |
| Bantam to Bantam - Red, (3') | 400210RD-03 | 1100 7946 | |
| Bantam to Bantam - Red, (8') | 400210RD-08 | 1100 7947 | al |
| Bantam to Bantam - Red, (13') | 400210RD-13 | 1125 8962 | |
| General purpose test / patch cord | | | |
| Bantam to Bantam - Black, (6') | 400210BK | 1104 3639 | BANTAM to BANTAM - BLACK |
| Bantam to Bantam - Black, (3') | 400210BK-03 | 1100 7943 | |
| Bantam to Bantam - Black, (8') | 400210BK-08 | 1100 7944 | ar - |
| Bantam to Bantam - Black, (13') | 400210BK-13 | 1125 8963 | |
| General purpose test / patch cord | | | |
| Bantam to Bantam, (6') | 400210 | 8721 4240 | BANTAM to BANTAM |
| Bantam to Bantam, (2') | 400210-02 | 8727 2187 | |
| Bantam to Bantam, (4') | 400210-04 | 8727 3292 | q |
| Bantam to Bantam, (10') | 400210-10 | 8725 7313 | |
| Bantam to Bantam, (12') | 400210-12 | 8724 0825 | |
| Bantam to Bantam, (15') | 400210-15 | 8727 3294 | |
| Bantam to Bantam, (20') | 400210-20 | 8723 6197 | |
| Bantam to Bantam, (25') | 400210-25 | 8727 4263 | |
| Bantam to Bantam, (30') | 400210-30 | 8722 2495 | |
| Bantam to Bantam, (40') | 400210-40 | 8726 0958 | |
| Bantam to Bantam, (50') | 400210-50 | 1105 1326 | |
| General purpose test / patch cord | | | |
| Right Angle Bantam to Right Angle Bantam, (2') | 400210R | 363418 | RIGHT ANGLE PATCH CORD |
| Right Angle 310 to Right Angle 310, (2') | 400310R | 8703 1754 | |
| | | | H 1 |
| • "Right Angle" test cord for "Patching" T1 circuits insid | e SLC Series 5 or SL | .C-96 cabinets | H |

Copyright © 2024 by Telecom Assistance Group, Inc.

Telecom Assistance Group (TAG) www.tagcords.com

150 Cooper Rd. (F-15) W. Berlin, NJ 08091

2024 Verizon ID\Master\02vz_r24.dsf (06/03/24) **Telephone: (856) 753-8585** Fax: (856) 768-7645

| FEATURES / APPLICATION | PART# | DESCRIPTION |
|--|---|--|
| Bantam to Protector - Red, (8') Bantam to Protector - Black, (8') | 400210SRD-08 400210SBK-08 | BANTAM to PROTECTOR |
| Wired Tip & Ring to long Pins | | |
| No ground pin allows to flip and test both ways | VZ ID # 1100 7949 Red 1100 7948 Blac | k |
| Bantam to Protector (non-bridging), (8') Bantam to Protector (non-bridging), (2') | 400210S 400210S-02 | BANTAM to PROTECTOR |
| Wired Tip & Ring to long Pins | | ф ф |
| No ground pin allows to flip and test both ways | VZ ID # 8721 8308 8' 1107 3240 2' | |
| Bantam to Protector (bridging), (8') | 400210SM | BANTAM to PROTECTOR |
| Wired Tip & Ring to long Pins | | |
| No ground pin allows to flip and test both ways | VZ ID # 8722 4880 | • |
| Bantam to Wire Wrap Terminals, (6') | 400210WP | BANTAM to WIRE WRAP TERMINALS |
| Slides on standard CO terminal block pins (.045) for test access | | |
| | VZ ID # 8702 8103 | |
| Bantam to "66" Block Alligator Clips, (6') | 400210PD | BANTAM to "66" BLOCK CLIPS |
| Access to "66" block connectors | | |
| Copyright © 2023 by Telecom Assistance Group, Inc. | VZ ID # 8725 1329 | 2023 Verizon ID\Master\03vz r25.dsf (07/11/23) |

| FEATURES / APPLICATION | PART# | DESCRIPTION |
|--|---|--|
| Bantam to (2) Alligator Clips, (6') Bantam to (2) Alligator Clips, (3') Bantam to (2) Alligator Clips, (8') Bantam to (2) Alligator Clips, (12') | 400210A 400210A-03 400210A-08 400210A-12 | BANTAM to ALLIGATOR CLIPS |
| Access to various connectors, bare cable | VZ ID# 8721 5490 6' 700 229 800 3' 1100 7827 8' 8725 3891 12' | |
| Bantam to (2) Alligator Clips - Red, (3') Bantam to (2) Alligator Clips - Red, (8') | 400210ARD-03 400210ARD-08 | BANTAM to ALLIGATOR CLIPS |
| Access to various connectors, bare cable | VZ ID # 1100 7941 3' 1100 7942 8' | |
| Bantam to (2) Alligator Clips - Black, (3') Bantam to (2) Alligator Clips - Black, (8') | 400210ABK-03 400210ABK-08 | BANTAM to ALLIGATOR CLIPS |
| Access to various connectors, bare cable | VZ ID # 1100 7939 3' 1100 7940 8' | |
| Bantam to (3) Alligator Clips, (6') | 400210A3 | BANTAM to (3) ALLIGATOR CLIPS |
| Access to various connectors, bare cable | | |
| right © 2023 by Telecom Assistance Group, Inc. | VZ ID # 1100 7828 | 2023 Verizon ID\Master\04vz r23.dsf (07/ |

Telecom Assistance Group (TAG) www.tagcords.com

150 Cooper Rd. (F-15) W. Berlin, NJ 08091

Telephone: (856) 753-8585 Fax: (856) 768-7645

| FEATURES / APPLICATION | PART# | VZ ID # | DESCRIPTION |
|---|--|-------------------------------------|------------------------|
| Bantam to 310, (6') Bantam to 310, (10') Bantam to 310, (12') | 400310M 400310M-10 400310M-12 | 8702 8145 8726 1459 8725 6116 | BANTAM to 310 |
| Bantam to 310, (20') Bantam to 310, (25') Bantam to 310, (40') | 400310M-20 400310M-25 400310M-40 | 8724 7963 1104 1392 8726 0960 | |
| General purpose test / patch cord | | | |
| 310 to 310 - RED, (13') | 400310RD-13 | 1125 8964 | 310 to 310 - RED |
| General purpose test / patch cord | | | |
| 310 to 310 - BLACK, (13') | 400310BK-13 | 1125 8965 | 310 to 310 - BLACK |
| General purpose test / patch cord | | | |
| 310 to 310, (6') 310 to 310, (30') | 400310 400310-30 | 8702 8133 8727 8046 | 310 to 310 |
| 310 to 310, (40')General purpose test / patch cord | 400310-40 | 8726 0959 | |
| 310 to (2) Alligator Clips, (6') 310 to (2) Alligator Clips, (8') | 400310A 400310A-08 | 1100 7831 1100 7832 | 310 to ALLIGATOR CLIPS |
| 310 to (2) Alligator Clips, (10') Access to various connectors, bare cable | 400310A-10 | 1100 7981 | |
| 310 to Protector (non-bridging), (8') 310 to Protector (non-bridging), (6') | 400310S 400310S-06 | 8702 8124 1107 3241 | 310 to PROTECTOR |
| Wired Tip & Ring to long Pins No ground pin allows to flip and test both | | 1107 02-71 | |
| | | | |

Copyright © 2023 by Telecom Assistance Group, Inc.

2023 Verizon ID\Master\05vz_r24.dsf (07/11/23)

| FEATURES / APPLICATION | PART # | VZ ID # | DESCRIPTION |
|---|----------------------------|------------------------|--------------------------------|
| 310 to Wire Wrap Terminals, (6') | 400310WP | 1100 7833 | 310 to WIRE WRAP TERMINALS |
| Slides on standard terminal block pins (.045) for test access | | | |
| 310 to "66" Block Alligator Clips, (6') | 400310PD | 8722 0244 | 310 to "66" BLOCK CLIPS |
| Access to "66" block connectors | | | |
| Dual 310 to Dual 310, (6') | 400310DD | 8702 8107 | DUAL 310 to DUAL 310 |
| Patch cord | | | |
| Available in various lengths | | | |
| Dual Bantam to Dual Bantam, (6') | 400210DD | 8702 8141 | DUAL BANTAM to DUAL BANTAM |
| Dual Bantam to Dual Bantam, (2') | 400210DD-02 | 8725 6802 | |
| Dual Bantam to Dual Bantam, (10') Dual Bantam to Dual Bantam, (12') | 400210DD-10 400210DD-12 | 8725 6615 364581 | |
| Dual Bantam to Dual Bantam, (12) | 400210DD-12 400210DD-15 | 1136 1856 | |
| Dual Bantam to Dual Bantam, (20') | 400210DD-20 | 8723 8449 | |
| Dual Bantam to Dual Bantam, (25) | 400210DD-25 | 8727 5015 | |
| Dual Bantam to Dual Bantam, (30') | 400210DD-30 | 8722 5337 | |
| Dual Bantam to Dual Bantam, (40') Dual Bantam to Dual Bantam, (50') | 400210DD-40 400210DD-50 | 8725 0208 8728 6622 | |
| Dual Bantam to Dual Bantam, (75') | 400210DD-30 400210DD-75 | 8728 4587 | |
| General purpose test / patch cord | | | |
| Female Bantam to Female Bantam, (12') | 400200F-12 | 8729 1186 | FEMALE BANTAM to FEMALE BANTAM |
| Use as an extension cord to connect (2) Bantam patch cables for longer distances | | | |

Copyright © 2023 by Telecom Assistance Group, Inc.

Telecom Assistance Group (TAG) www.tagcords.com

150 Cooper Rd. (F-15) W. Berlin, NJ 08091

2023 Verizon ID\Master\06vz_r26.dsf (03/11/23) **Telephone: (856) 753-8585**

Fax: (856) 768-7645

| FEATURES / APPLICATION | PART# | DESCRIPTION |
|--|---|-------------------------------|
| Bantam Looping Plug | 400210LP | BANTAM LOOPING PLUG |
| 3 conductor looping plug | VZ ID # 1100 7945 | |
| Bantam Terminating Plug | 400210TP-1 | BANTAM TERMINATING PLUG |
| 100 ohm terminating plug | VZ ID # 8721 3871 | |
| 310 Looping Plug | 400310LP | 310 LOOPING PLUG |
| 3 conductor looping plug | | |
| | VZ ID # 8702 8137 | |
| 310 Terminating Plug | 400310TP-1 | 310 TERMINATING PLUG |
| 100 ohm terminating plug | VZ ID # 8702 8095 | |
| 310 (female) to Bantam Conversion Cord, (12") | 400238-12 | 310 to BANTAM CONVERSION CORD |
| 310 Plugs into adapter converting to Bantam | VZ ID # 8702 8140 | 310 400238-12 |
| Bantam to 310 Conversion Plug Bantam to 310 Conversion Plug, Black | PART # VZ ID # 100239 8703 1594 100239BK 1105 3690 - Bk 100239RD 1105 3689 - Rd | |

| FEATURES / APPLICATION | PART# | DESCRIPTION |
|--|--|-------------------------------|
| Protector to Protector "Frogging" Test Cord, (10') | 400300F | PROTECTOR "FROGGING" CORD |
| Quickly isolate trouble; cable or equipment at MDF or RT | | * Good * Bad * |
| • "Full Duplex Frog" | VZ ID # 1100 7875 | |
| Protector to Protector "Frogger" with "In-Line Protection" | 400300FP-04, 400300FP-08 400300FP-16, 400300FP-20 | FROGGER W/ IN-LINE PROTECTION |
| Frogger with In-Line Protection | VZ ID # 1104 3235 4 | * Bad * Good * |
| Ideal for quick temporary restoral with "protection" | 1104 3234 8' 1104 3233 16' 1100 7876 20' | |
| Protector to Protector "Looping" Test Cord, (10") | 400300L | PROTECTOR "LOOPING" PLUG |
| At "Remote Terminal" or MDF to quickly isolate troubles | | |
| Loops both ways | VZ ID # 1100 7878 | |
| Protector (non-bridging) to (2) Alligator Clips, (3') | 400300S-03 | PROTECTOR to ALLIGATOR CLIPS |
| Test access at (coils) | | |
| | VZ ID # 1100 7830 | |

Telecom Assistance Group (TAG) www.tagcords.com

150 Cooper Rd. (F-15) W. Berlin, NJ 08091

Telephone: (856) 753-8585 Fax: (856) 768-7645

| FEATURES / APPLICATION | PART# | DESCRIPTION |
|--|-------------------|--|
| 252 type plug to 252 type plug "Frogger" with In-Line Protection, (20') | 400252FP | 252 "FROGGER" w/ IN-LINE PROTECTION |
| Frogger with In-Line Protection | | Good Bad Bad |
| Ideal for quick temporary restoral with "protection" | | TIP |
| on older frames | | 5 Pin Socket |
| | VZ ID # 1100 7872 | |
| 412 type plug to 412 type plug "Frogger"with | 400412FP | 412 "FROGGER" w/ IN-LINE PROTECTION |
| In-Line Protection, (20') | | Good |
| Frogger with In-Line Protection | | ТІР |
| Ideal for quick temporary restoral with "protection" on older frames | | |
| | VZ ID # 1100 7883 | 5 Pin Socket |
| 252 to 412 Protector "Frogger" with | 400254FP1 | 252 to 412 "FROGGER" w/ IN-LINE PROTECTION |
| In-Line Protection, (20') | | RING |
| Conversion Frogger (252 to 412) with In-Line Protection | | Good |
| 252 side is labeled "GOOD" | | |
| <u> </u> | VZ ID # 1100 7873 | 5 Pin Socket |
| 252 to 412 Protector "Frogger" with | 400254FP2 | 252 to 412 "FROGGER" w/ IN-LINE PROTECTION |
| In-Line Protection, (20') | | RING |
| Conversion Frogger (252 to 412) with In-Line | | Bad |
| Protection | | |
| 252 side is labeled "BAD" | VZ ID # 1100 7874 | 5 Pin Socket |
| Copyright © 2023 by Telecom Assistance Group, Inc. | | 2023 Verizon ID\Master\09vz r25.dsf (07/11/23) |

| FEATURES / APPLICATION | PART# | DESCRIPTION |
|--|-------------------|--|
| 252 type plug to 5 Pin plug "Frogger" with "In Line Protection", (20') | 400234FP1 | 252 to 5 PIN FROGGER w/ IN-LINE PROTECTION |
| Frogger with In-Line Protection | | Good Bad • Bad |
| Ideal for quick temporary restoral with "protection" on older frames | | |
| • 252 side is labeled "GOOD" | VZ ID # 1100 7870 | 5 Pin Socket |
| 252 type plug to 5 Pin plug "Frogger" with "In Line Protection", (20') | 400234FP2 | 252 to 5 PIN " FROGGER w/ IN-LINE PROTECTION |
| Frogger with In-Line Protection | | Bad Jak |
| Ideal for quick temporary restoral with "protection" on older frames | | |
| • 252 side is labeled "BAD" | VZ ID # 1100 7871 | 5 Pin Socket |
| 412 type plug to 5 Pin plug "Frogger" with "In Line Protection", (20') | 400434FP1 | 412 to 5 PIN "FROGGER" w/ IN-LINE PROTECTION |
| Conversion Frogger (252 to 412) with In-Line Protection | | Good Bad * Bad * |
| 412 side is labeled "GOOD" | VZ ID # 1100 7884 | 5 Pin Socket |
| 412 type plug to 5 Pin plug "Frogger" with "In Line Protection", (20') | 400434FP2 | 412 to 5 PIN "FROGGER" w/ IN-LINE PROTECTION |
| Conversion Frogger (252 to 412) with In-Line Protection | | Bad Good * Good * |
| • 412 side is labeled "BAD" | VZ ID # 1100 7885 | 5 Pin Socket |

Copyright © 2023 by Telecom Assistance Group, Inc.

Telecom Assistance Group (TAG) www.tagcords.com

150 Cooper Rd. (F-15) W. Berlin, NJ 08091

Telephone: (856) 753-8585 Fax: (856) 768-7645

| FEATURES / APPLICATION | PART# | DESCRIPTION |
|---|-----------------------|--|
| Protector (non-bridging) to (2) Alligator Clips, (8') Protector (bridging) to (2) Alligator Clips, (8') | 400300SP 400300SMP | PORTA to ALLIGATOR CLIPS |
| Test access at Porta Frame (coils) | | SP SMP |
| Protector to Protector "Frogger" with In-Line Protection, (20') | 400300FPP | PORTA "FROGGER" w/ IN-LINE PROTECTION |
| Frogger with In-Line Protection | | |
| Ideal for quick temporary restoral with "protection" | VZ ID # 1100 7877 | |
| Protector to Protector "Looping" Test Cord, (10') | 400300LP | PORTA "LOOPING" CORD |
| At "Remote Terminal" or MDF to quickly isolate trouble | s | |
| Loops both ways | VZ ID # 1100 7879 | |
| NTI QMP Protector "Frogger" with "In Line Protection", (20') | 400300FP-NT | NTI QMP "FROGGER" w/ IN-LINE PROTECTION |
| Frogger with In-Line Protection | | Good |
| Ideal for quick temporary restoral with "protection" | VZ ID # 1106 5308 | |
| NTI QMP Protector (non-bridging) to (2) Alligator Clips, (8') | 400300S-NT | NTI QMP PROTECTOR to ALLIGATOR CLIPS |
| Test access at coils | VZ ID # 1132 9577 | |
| I est access at colls opyright © 2023 by Telecom Assistance Group, Inc. | VZ ID # 1132 9577 | 2023 Verizon ID\Master\11vz_r25.dsf (07. |

| FEATURES / APPLICATION | PART# | VZ ID # | DESCRIPTION |
|---|--|--|---|
| Protector to 125 type Station Protector, (10') | T-W4DG-10 | 1100 7925 | PROTECTOR to 125 STATION PROTECTOR |
| Cabinet mounting assembly for performing line tests on SLC-96 & Series 5 | | | |
| Protector/526A plug to 125 type Station Protector, (10') | T-6W3F-10 | 1100 7887 | PROTECTOR/526A to 125 STATION PROTECTOR |
| Cabinet mounting assembly for performing line tests on SLC-96 & Series 5 | | | |
| HDSL Provisioning Test Cord, (6') HDSL Provisioning Test Cord, (25') | 400703H-06 400703H-25 | 1104 1059 1128 9219 | HDSL PROVISIONING TEST CORD |
| DB 9 Pin (male) to DB 25 Pin (male) for HDSL provisioning from "Dumb" terminals | | | |
| DB 9 Pin (female) to 25 Pin (male), (6') DB 9 Pin (female) to 25 Pin (male), (25') • IBM AT COM1 Computer Cable | 400703L 400703L-25 | 1104 1058 1128 9218 | 9 PIN (female) to 25 PIN (male) |
| DB 9 Pin (male) to DB 9 Pin (female), (06') DB 9 Pin (male) to DB 9 Pin (female), (08') DB 9 Pin (male) to DB 9 Pin (female), (10') DB 9 Pin (male) to DB 9 Pin (female), (25') DB 9 Pin (male) to DB 9 Pin (female), (40') DB 9 Pin (male) to DB 9 Pin (female), (50') • Commonly used from Laptop to test at Pair Gain (HD | 400720-06 400720-08 400720-10 400720-25 400720-40 400720-50 | 1105 4898 1105 4899 8726 3199 1128 9217 1105 4900 1105 4901 | 9 PIN (male) to 9 PIN (female) |
| Wired straight | , | | |
| Copyright © 2023 by Telecom Assistance Group, Inc. | | | 2023 Verizon ID\Master\12vz r25.dsf (07/11/23 |

Copyright © 2023 by Telecom Assistance Group, Inc.

Telecom Assistance Group (TAG) www.tagcords.com

150 Cooper Rd. (F-15) W. Berlin, NJ 08091

2023 Verizon ID\Master\12vz_r25.dsf (07/11/23) **Telephone: (856) 753-8585** Fax: (856) 768-7645

| FEATURES / APPLICATION | PART# | DESCRIPTION |
|---|---|--|
| DB 25 Pin (male) to RJ45 Adapter DB 25 Pin (female) to RJ45 Adapter | 400710 400711 | 25 PIN to RJ45 ADAPTERS |
| 25 Pin Adapter | VZ ID# 8702 8154 1104 7711 | (m) (f) |
| DB 9 Pin (female) to RJ45 Adapter DB 9 Pin (male) to RJ45 Adapter | 400745 400745M | 9 PIN to RJ45 ADAPTERS |
| 9 Pin/RJ45 Adapter | VZ ID # 1104 7710 1106 5379 | (f) (m) |
| DB 25 Pin (male) to DB 25 Pin (male) Adapter | 400701 | 25 PIN (male) to 25 PIN (male) ADAPTER |
| 25 Pin Adapter - Gender Changer | VZ ID # 8702 8152 | |
| 9 Pin (Male) to 25 Pin (Female) Adapter 9 Pin (Female) to 25 Pin (Male) Adapter 9 Pin (Male) to 25 Pin (Male) Adapter | 400715 400715FM 400715M | 9 PIN to 25 PIN ADAPTER |
| Adapter | VZ ID # 1104 1057 1104 1056 1104 1055 | (m - f) (f - m) (m - m) |
| DB 9 Pin (female) to DB 9 Pin (female) Adapter | 400709S | 9 PIN (female) to 9 PIN (female) ADAPTER |
| 9 Pin Adapter - Gender Changer | VZ ID # 8722 6870 | |
| Copyright © 2023 by Telecom Assistance Group, Inc. | VE ID # OFEE OUT | 2023 Verizon ID\Master\13vz_r22.dsf (07/11/23) |

| FEATURES / APPLICATION | | PART# | | DESCRIPTION |
|---|-----------|------------------------------|--------|-----------------------------------|
| 9 Pin (Female) to 25 Pin (Female), (6') | | 400702 | | 9 PIN (Female) to 25 PIN (Female) |
| 9 Pin to 25 Pin conversion cable | VZ | ID# 8725 671 | 7 | |
| 9 Pin D (Female) to RJ45, (6') 9 Pin D (Female) to RJ45, (10') | | 00722ADSL-06 00722ADSL-10 | | 9 PIN D (Female) to RJ45 |
| Used from Laptop (9 pin male on Laptop) to Catena Network ADSL card (RJ45 jack on | | ID# 1100 782 1100 782 | _ | |
| 15 Pin D (Male) to RJ48 - (T1), (4') | | 400415M-04 | | 15 PIN "D" to RJ48 |
| T-BERD test set (15 Pin) to Network Interface Unit "Smart Jack" - T1 | VZ | ID# 1100 783 | 8 | |
| DB 9 Pin (Female) to RJ48 (DMX), (6') | | 400740AV | | DB 9 PIN (Female) to RJ48 (DMX) |
| 9 Pin to RJ48 DMX conversion cable | Vz | Z ID # 1105 629 | 3 | |
| | PART # | VZ ID# | LENGTH | |
| 9 Pin (Female) to 25 Pin (Male), (6') | 400703 | 8702 8151 | 6' | 9 PIN (Female) to 25 PIN (Male) |
| 9 Pin (Female) to 25 Pin (Male), (12') | 400703-12 | 1131 9112 | 12' | |
| 9 Pin (Female) to 25 Pin (Male), (15') | 400703-15 | 1131 9119 | 15' | |
| 9 Pin (Female) to 25 Pin (Male), (20') | 400703-20 | 1131 9118 | 20' | |
| 9 Pin (Female) to 25 Pin (Male), (40') | 400703-40 | 1131 6880 | 40' | |
| IBM AT COM1 Computer Cable | | | | |

Copyright © 2023 by Telecom Assistance Group, Inc.

Telecom Assistance Group (TAG) www.tagcords.com

150 Cooper Rd. (F-15) W. Berlin, NJ 08091

2023 Verizon ID\Master\14vz_r28.dsf (07/11/23) **Telephone:** (856) 753-8585 Fax: (856) 768-7645

| FEATURES / APPLICATION | PART# | VZ ID # | DESCRIPTION |
|---|-----------|-----------|------------------------------|
| Bantam "Y" (Tx & Rx) to RJ48 - (T1), (8') (Tx & Rx) from Network Interface Unit "Smart Jack" - T1, or from DDS (RJ48S) | 400248 | 369568 | BANTAM "Y" to RJ48 |
| 310 "Y" to RJ48 - (T1), (8') (TX & RX) from Network Interface Unit TX (Tip=5, Ring=4) RX (Tip=2, Ring=1) | 400348 | 1100 7866 | 310 "Y" to RJ48 |
| RJ48 to RJ48, (3') 8P8C Modular plug to 8P8C Modular plug Round cable, Wired 1 to 1 - straight | 400448 | 1100 7861 | RJ48 to RJ48 |
| RJ48 to RJ48, (6') • Cord Patch RJ45 10 Base T | 400448BT | 1100 7863 | RJ48 to RJ48 |
| RJ45 to 6A Alligator Clips, (6') General Purpose Test Cord - ISDN (Tip - Pin 5, Ring - Pin 4) | 400448A2 | 1100 7862 | RJ45 to 6A ALLIGATOR CLIPS |
| RJ11 to Alligator Clips, (6') • Can be used as a DSL / Caller ID test cord | 400268MA | 1104 3805 | RJ11 to ALLIGATOR CLIPS |
| RJ11 to Mini Alligator Clips, (6') Alligator Clip Access to RJ11 (Pins 3, 4 Green/Red) | 400269MA | 1104 9112 | RJ11 to MINI ALLIGATOR CLIPS |
| RJ11 to 6P Alligator Clips, (6') Standard Line Cord (RJ11 - Pins 3 & 4) to 6P Alligator Clips (Bed of Nails/Spike) | 400511OSP | 8725 1328 | RJ11 to 6P ALLIGATOR CLIPS |

Copyright © 2023 by Telecom Assistance Group, Inc.

2023 Verizon ID\Master\15vz_r27.dsf (07/11/23)

| FEATURES / APPLICATION | PART# | DESCRIPTION |
|--|---|--|
| Dual 310 (327) plug to Protector, (16') | T-W4BR | DUAL 310 (327) to PROTECTOR |
| Used to make In/Out tests from 302/308 type connectors | | R T Long Pins |
| Equivalent to W4BR | VZ ID # 1100 7924 | 1 R₁ |
| Dual 310 to (non-bridging) Porta, (8') | 400310DSP | DUAL 310 to PORTA |
| Commonly used with T1 Repeater Powering Unit | VZ ID # 1104 9136 | T1 at T2 at T |
| Dual Bantam to (non-bridging) Porta, (8') | 400210DS-P | DUAL BANTAM to PORTA |
| Commonly used with T1 Repeater Powering Unit | VZ ID# 8724 7083 | T1 T2 |
| Protector to Alligator Clips, (3') | T-W2GL | PROTECTOR to ALLIGATOR CLIPS |
| 463 type plug (protector) to alligator clipsEquivalent to W2GL | VZ ID # 1100 7923 | |
| Krone (non-bridging) to (2) Alligator Clips, (3') | 400300K | KRONE (non-bridging) to ALLIGATOR CLIPS |
| Krone (non-bridging) to (4) Alligator Clips, (3') Access to Krone connector blocks to test Central Office Equipment (COE) or Customer Premise Equipment (CPE) | 400300K4A VZ ID # 7500 6668 VZ ID # 7500 6669 | Black Side Tip Ring (2 alligators) (4 alligators) 2023 Verizon ID\Master\16vz r25.dsf (04/13/2) |

Copyright © 2023 by Telecom Assistance Group, Inc.
Telecom Assistance Group (TAG)

www.tagcords.com

150 Cooper Rd. (F-15) W. Berlin, NJ 08091 Telephone: (856) 753-8585 Fax: (856) 768-7645

Verizon

| FEATURES / APPLICATION | PART# | DESCRIPTION |
|---|-------------------|--|
| Mueller Clip 25C to Mueller Clip 25C, (25') | T-W1BU-3 | MUELLER CLIP TO MUELLER CLIP |
| Retractable "coil" cord used with 188A test set | | |
| Equivalent to W1BU-3 | VZ ID # 1100 7922 | |
| Dual Banana to Mini Test Clips, (6') | 400440DT | DUAL BANANA TO MIINI TEST CLIPS |
| Access to various connectors, | | |
| wire wrap terminals | VZ ID # 1104 0969 | |
| RJ11 to Mini Alligator Clips / Wire Wraps, (6') | BA-CITC | RJ11 to MINI ALLIGATOR CLIPS / WIRE WRAPS |
| Cord Combi Test for Caller ID | | |
| | VZ ID # 1100 7888 | |
| 15 Pin (female) to LIU "low profile" connector, (8') | 400442FL | 15 PIN (female) to LIU - LOW PROFILE |
| Connects Power Panel to LIU for test jack access | | |
| "Low Profile" allows greater door clearance at SLC cabinets | VZ ID # 1131 9121 | |
| 15 Pin (female) to LIU connector, (8') | 400442F | 15 PIN (female) to LIU |
| Connects Power Panel to LIU for test jack access | VZ ID # 1131 9120 | Ø 1000000000000000000000000000000000000 |
| D4 (4W Looping Looping Plug) | 400488LP | D4 (4W LOOPING PLUG) |
| Plugs into a 4 wire voice frequency channel unit | | 1 |
| Used in conjunction with an Extender, excellent for testing tandems | VZ ID # 8726 0379 | 4W |
| Convright © 2023 by Telecom Assistance Group, Inc. | | 2023 Verizon ID\Master\17vz_r35 def (07/11/23) |

| FEATURES / APPLICATION | PART# | Material ID | # | DESCRIPTION |
|---|--|---|--------------------------------|--|
| 800 DSX to 800 DSX, (12') | 408800-12 | 1100 7865 | | 800 DSX to 800 DSX |
| 800 DSX Patch Cord | | | | |
| Bantam to 800 DSX, (6') Bantam to 800 DSX, (12') Bantam to 800 DSX, (20') Bantam to 800 DSX, (25') Bantam to 800 DSX, (30') • Test equipment access to 800 DSX | 408210 408210-12 408210-20 408210-25 408210-30 | 8702 8101 8726 6823 8726 4351 8702 8106 8724 5788 | 6' 12' 20' 25' 30' | BANTAM to 800 DSX |
| 310 to 800 DSX, (6') 310 to 800 DSX, (12') 310 to 800 DSX, (15') 310 to 800 DSX, (25') • Test equipment access to 800 DSX | 408310 408310-12 408310-15 408310-25 | 8702 8126 8722 1850 8728 3695 8721 2267 | 6' 12' 15' 25' | 310 to 800 DSX |
| 408800TP-1 | | 408800LP | | 408800LD 408800LD |
| 800 DSX Terminating Plug | 800 DSX Looping Plug | | Plug | 800 DSX Looping Plug |
| Available in 100 ohm | "Loops" in ONE Direction | | ection | Loops both directions |
| VZ ID # 8721 3867 Copyright © 2023 by Telecom Assistance Group, Inc. | V | /Z ID # 8727 44 | 14 | VZ ID # 8702 9510 2023 Verizon ID\Master\18vz r33.dsf (07/11/23) |

Copyright © 2023 by Telecom Assistance Group, Inc.

Telecom Assistance Group (TAG) www.tagcords.com

150 Cooper Rd. (F-15) W. Berlin, NJ 08091

Telephone: (856) 753-8585 Fax: (856) 768-7645

| FEATURES / APPLICATION | PART# | DESCRIPTION |
|--|---------------------------------------|--|
| Bantam "Y" to 800 Duplex (White Cord), (6') Bantam "Y" to 800 Duplex (White Cord), (12') | 408801 408801-12 | BANTAM "Y" to 800 DUPLEX (WHITE CORD) |
| "WHITE CORD" establishes a "Near-Side" connect Disconnects "Far-Side" | VZ ID # 8702 8108 6' 8702 8109 12' | Red Red Black |
| 310 "Y" to Duplex (White Cord), (6') | 408802 | 310 "Y" to 800 DUPLEX (WHITE CORD) |
| "WHITE CORD" establishes a "Near-Side" connect Disconnects "Far-Side" | VZ ID# 8722 7400 | Red Black Black |
| Bantam "Y" to 800 Duplex (Blue Cord), (6') | 408803 | BANTAM "Y" to 800 DUPLEX (BLUE CORD) |
| "BLUE CORD" establishes a "Far-Side" connect Disconnects "Near-Side" | | ct Red Red Black |
| | VZ ID # 396096 | |
| 310 "Y" to 800 Duplex (Blue Cord), (6') | 408804 | 310 "Y" to 800 DUPLEX (BLUE CORD) |
| "BLUE CORD" establishes a "Far-Side" connect Disconnects "Near-Side" | | Red Black |
| Convright © 2023 by Telecom Assistance Group, Inc. | VZ ID # 8722 7401 | 2023 Verizon ID\Master\19vz_r33 dsf (07/11/23) |

| FEATURES / APPLICATION | P/ | ART# | | DESCRIPTION |
|--|---|---|---|--|
| Bantam "Y" to 800 Duplex (Orange Cord), (6') Bantam "Y" to 800 Duplex (Orange Cord), (12' | | 08805 3805-12 | | BANTAM "Y" to 800 DUPLEX (ORANGE CORD) |
| "ORANGE CORD" monitors both directions | VZ ID # | 1106 2276 8729 1209 | 6' 12' | Red Black |
| 310 "Y" to 800 Duplex (Orange Cord), (6') 310 "Y" to 800 Duplex (Orange Cord), (10') 310 "Y" to 800 Duplex (Orange Cord), (12') | 408 | 08806 3806-10 3806-12 | | 310 "Y" to 800 DUPLEX (ORANGE CORD) |
| "ORANGE CORD" monitors both directions | VZ ID # | 8702 8111 8727 3494 8729 1210 | 6' 10' 12' | Black |
| Dual Bantam to 800 Duplex (White Cord), (6') Dual Bantam to 800 Duplex (White Cord), (25 Dual Bantam to 800 Duplex (White Cord), (50') |) 4082 | 3210DD 10DD-25 10DD-50 | | DUAL BANTAM to 800 DUPLEX (WHITE CORD) |
| "WHITE CORD" establishes a "Near -Side" connect Disconnects "Far-Side" | VZ ID # | 1106 2277 8727 4979 8727 4983 | 6' 25' 50' | |
| 800 Duplex to 800 Duplex, (12') 800 Duplex to 800 Duplex, (20') 800 Duplex to 800 Duplex, (25') 800 Duplex to 800 Duplex, (30') 800 Duplex to 800 Duplex, (40') 800 Duplex to 800 Duplex, (50') | PART # 08800D 08800D-12 08800D-20 08800D-25 08800D-30 08800D-40 08800D-50 08800D-75 | VZ ID # 8721 7278 8725 6801 8727 5918 8722 2816 8727 5919 8727 5920 8724 1222 8725 8389 | 6' 12' 20' 25' 30' 40' 50' 75' | 800 DUPLEX to 800 DUPLEX |

Copyright © 2023 by Telecom Assistance Group, Inc.

Telecom Assistance Group (TAG) www.tagcords.com

150 Cooper Rd. (F-15) W. Berlin, NJ 08091

2023 Verizon ID\Master\20vz_r30.dsf (07/11/23) Telephone: (856) 753-8585 Fax: (856) 768-7645

| FEATURES / APPLICATION | PART# | DESCRIPTION |
|--|-------------------|--|
| Dual 327C Plug to 463A, (20') | F44-CJ-20 | FRAME CORD, 5 PIN - RED |
| Frame cord - used from jack panels to CAS/C pair (protector) on Vertical side of MDF | | |
| | VZ ID # 1100 7930 | |
| Dual 327C Plug to Mini Porta, (20') | F44-CJPM-20 | FRAME CORD, 1 PIN MINI PORTA - RED |
| Frame cord - used from jack panels to CAS/C pair (protector) on Vertical side of MDF | | |
| | VZ ID # 1100 7931 | |
| Dual 327C Plug to Porta, (20') | F44-CJP-20 | FRAME CORD, 1 PIN PORTA - RED |
| Frame cord - used from jack panels to CAS/C pair (protector) on Vertical side of MDF | | |
| | VZ ID # 1105 2922 | |
| Dual 327C Plug to 412A/412B, (20') | F44-412-20 | FRAME CORD, 412 PLUGS - RED |
| Frame cord - used from jack panels to CAS/C pair (protector) on Vertical side of MDF | | RING |
| Copyright © 2023 by Telecom Assistance Group, Inc. | VZ ID # 1100 7929 | 2023 Verizon ID\Master\21vz_r30.dsf (07/11/23) |

Copyright © 2023 by Telecom Assistance Group, Inc.

| FEATURES / APPLICATION | PART# | DESCRIPTION |
|--|-------------------|---|
| Dual 327C Plug to Northern Telecom QMP Plug, (20') | F44-NT-20 | FRAME CORD, NORTHERN TELECOM QMP PLUG - RED |
| Frame cord - used from jack panels to CAS/C pair (protector) on Vertical side of MDF | VZ ID # 1100 7932 | |
| Dual 327C Plug to 301A, (20') | F44-301A-20 | FRAME CORD, 301A PLUG - RED |
| Frame cord - used from jack panels to CAS/C pair (protector) on Vertical side of MDF | VZ ID # 1100 7928 | |
| Dual 327C Plug to Northern Telecom Plug, (20') | F44-NTM-20 | FRAME CORD, NORTHERN TELECOM MINI PLUG - RED |
| Frame cord - used from jack panels to CAS/C pair (protector) on Vertical side of MDF | VZ ID # 1100 7933 | |
| Dual 327C Plug to 252A/252B, (20') | F44-252-20 | FRAME CORD, 252 PLUGS - RED |
| Frame cord - used from jack panels to CAS/C pair (protector) on Vertical side of MDF | VZ ID # 1100 7927 | |
| Dual 327C Plug to Wire Wraps, (20') | F44-WP-20 | FRAME CORD, WIRE WRAPS - RED |
| Frame cord - used from jack panels to CAS/C pair (protector) on Vertical side of MDF | VZ ID # 1100 7934 | |

Copyright © 2023 by Telecom Assistance Group, Inc.

Telecom Assistance Group (TAG) www.tagcords.com

150 Cooper Rd. (F-15) W. Berlin, NJ 08091

2023 Verizon ID\Master\22vz_r32.dsf (07/11/23) **Telephone: (856) 753-8585**

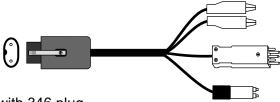
Fax: (856) 768-7645

| FEATURES / APPLICATION | PART# | DESCRIPTION |
|---|-------------------|--|
| D Clip to Round Lugs, (4') | 400110SL | D CLIP to ROUND LUGS |
| Used from various test sets at 88, 110 type connectors | | |
| | VZ ID # 1126 1121 | |
| 76 Clip to Round Lugs, (4') | 400276RL | 76 CLIP to ROUND LUGS |
| Used from various test sets at 76 type connectors | | |
| | VZ ID # 1126 1120 | |
| BT 25 Plug to Round Lugs, (5') | 400276BT25 | BT 25 PLUG to ROUND LUGS |
| Used from various test sets at BT 25 Blocks | VZ ID# 1126 1119 | |
| RLS Plug to Round Lugs, (8') | 400196RL-08 | RLS PLUG to ROUND LUGS |
| Used for testing Reltec Systems | V7 ID # 7504 4000 | |
| | VZ ID # 7501 4966 | |
| 317 Pair Clip to Round Lugs, (8') | 400317RL-08 | 317 PAIR CLIP to ROUND LUGS |
| Used with butt sets to test on Reltec distribution points | | |
| Copyright © 2024 by Telecom Assistance Group, Inc. | VZ ID # 7501 4967 | 2024 Verizon ID\Master\23vz r36.dsf (06/03/24) |

PART # 2-ADE-5

471A Jack to Alligator Clips / 463A Protector / 453A, (5')

VZ ID # 1106 2881

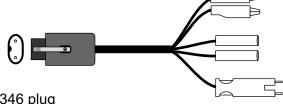


 Mates with 346 plug (Quick Disconnect Butt-Sets)

PART # 2-ACH-4

471A Jack to Alligator Clips / Wire Wraps/ 526A, (4')



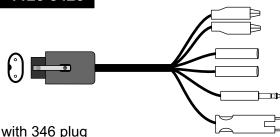


 Mates with 346 plug (Quick Disconnect Butt-Sets)

PART # 2-ACGH-4

471A Jack to Alligator Clips / Wire Wraps / 310 / 526A, (4')

VZ ID # 1125 8425



• Mates with 346 plug (Quick Disconnect Butt-Sets)

PART # 2-ACEHP-4

471A Jack to Alligator Clips / Wire Wraps / 453A / 526A / 310 MDF, (4')

 Mates with 346 plug (Quick Disconnect Butt-Sets)

VZ ID # 1125 8427

PART # 4-ACEHP-4

Weatherproof Hardwire to Alligator Clips / Wire Wraps / 453A / 526A / 310 MDF, (4') - (not shown)

Use with Deluxe Weatherproof Butt-Sets

VZ ID # 7500 7583

TAG CAN MAKE BUTT-SET MULTI-CORDS SPECIFICALLY TO YOUR DESIGN

PLEASE CALL 856-753-8585 FOR MORE INFORMATION
OR VISIT WWW.TAGCORDS.COM

PART # 400471WP

471A Jack to Wire Wraps, (3')

VZ ID # 700 264 311

Mates with 346 plug (Quick Disconnect Butt-Sets)



Copyright © 2023 by Telecom Assistance Group, Inc.

2023 Verizon ID\Master\24vz r33.dsf (07/11/23)

Telecom Assistance Group (TAG) www.tagcords.com

150 Cooper Rd. (F-15) W. Berlin, NJ 08091 Telephone: (856) 753-8585 Fax: (856) 768-7645

| FEATURES / APPLICATION | PART# | VZ ID # | DESCRIPTION |
|--|--|--|---------------------------------|
| 440D to 440D w / Tracer, (10') 440D to 440D w / Tracer, (16') Used for loop-back or patching Available in various lengths | 400440D-10 400440D-16 | 8722 0617 1125 8969 | 440D to 440D w/ TRACER |
| Dual 440D to Dual BNC w/ Tracer, (6') Dual 440D to Dual BNC w/ Tracer, (10') Dual 440D to Dual BNC w/ Tracer, (12') Dual 440D to Dual BNC w/ Tracer, (20') Dual 440D to Dual BNC w/ Tracer, (30') • Used for DSX-3/4 with commercial DSX-3 frames that have BNC jacks for cross-connection | 400440DR-06 400440DR-10 400440DR-12 400440DR-20 400440DR-30 | 8726 9855 1108 9984 1105 2058 1108 9985 1108 9986 | DUAL 440D to DUAL BNC w/ TRACER |
| Dual LCC to Dual LCC w/ Tracer, (10') Dual LCC to Dual LCC w/ Tracer, (15') Dual LCC to Dual LCC w/ Tracer, (20') Dual LCC to Dual LCC w/ Tracer, (25') Dual LCC to Dual LCC w/ Tracer, (30') Dual LCC to Dual LCC w/ Tracer, (35') • REAR "locking" cross connection to ADC's Mini DSX 3/4 | 400470CC-10 400470CC-15 400470CC-20 400470CC-25 400470CC-30 400470CC-35 | 1107 2246 1107 2245 1108 2290 1108 2291 1108 2292 1108 2293 | DUAL LCC to DUAL LCC w/ TRACER |

| FEATURES / APPLICATION | PART# | VZ ID# | | DESCRIPTION |
|--|--|-------------------------------------|--------------|--|
| 440A to 440A - Red, (8') 440A to 440A - Black, (8') • Coax Patch/Test Cord | 400440ARD-08 400440ABK-08 | 1100 7951 1100 7950 | Red Black | 440A to 440A |
| 440A to 440A - Red, (6') 440A to 440A - Black, (6') • Coax Patch/Test Cord | 400440ARD 400440ABK | 1105 4723 1105 4724 | Red Black | 440A to 440A |
| 440A to BNC - Red, (8') 440A to BNC - Black, (8') • Coax Patch/Test Cord | 400440BRD-08 400440BBK-08 | 1100 7953 1100 7952 | Red Black | 440A to BNC □□□□□□□□□□□□□□□□□□□□□□□□□□□□□□□□□□□ |
| 440A to 358A, (6') 440A to 358A - Red, (8') 440A to 358A - Black, (8') • Coax Patch/Test Cord | 440358A-06 440358ARD-08 440358ABK-08 | 1125 8968 1100 7955 1100 7954 | Red Black | 440A to 358A |
| BNC to BNC, (1') BNC to BNC, (50') General purpose test cord | 400600-01 400600-50 | 1104 1391 1106 7569 | 1' 50' | BNC to BNC |
| BNC Coupler Extension for standard BNC (male) core | BNC-C | 1125 8966 | | BNC COUPLER |

Copyright © 2023 by Telecom Assistance Group, Inc.

Telecom Assistance Group (TAG) www.tagcords.com

150 Cooper Rd. (F-15) W. Berlin, NJ 08091

2023 Verizon ID\Master\26vz_r42.dsf (07/11/23) **Telephone:** (856) 753-8585 Fax: (856) 768-7645


| FEATURES / APPLICATION | PART# | VZ ID # | DESCRIPTION |
|--|--------------------------|------------------------|--|
| 440D Loopback Plug (molded) 440D Loopback plug | 400440DLM | 1104 1393 | 440D LOOPBACK PLUG (MOLDED) |
| 440D Loopback Plug 440D Loopback plug | 400440DLP | 8725 1533 | 440D LOOPBACK PLUG |
| 440A (Male) to 440A (Male) Loopback Cord, (8") 440A (Male) to 440A (Male) Loopback Cord, (1') Allows a technician to verify the patch cord portion of a DS3 circuit under test | 400440A-R8 400440A-01 | 1106 6212 1106 8273 | 440A (Male) LOOPBACK CORD |
| 440 (Female) to 440 (Female) Loopback Cord, (8") Allows a technician to verify the patch cord portion of a DS3 circuit under test | 400440FLP-01 | 1100 7821 | 440 (Female) LOOPBACK CORD |
| 440 (Female) to 440 (Female) Loopback Tool • Allows a technician to verify the patch cord portion of a DS3 circuit under test | 400440LPT | 1100 7822 | 440 (Female) LOOPBACK TOOL |
| BNC (Female) to BNC (Female) Loopback Tool Allows a technician to verify the patch cord portion of a DS3 circuit under test | 400600LPT | 1100 7823 | BNC (Female) LOOPBACK TOOL FRONT BACK |

Copyright © 2023 by Telecom Assistance Group, Inc.

2023 Verizon ID\Master\27vz_r36.dsf (07/11/23)


VZ ID#

COAX PATCH CORDS



Ordering Information:

| 400440BB-01 | Dual BNC to Dual BNC w/ tracer, (1') | 1100 7839 |
|-------------|---------------------------------------|-----------|
| 400440BB-03 | Dual BNC to Dual BNC w/ tracer, (3') | 1100 7840 |
| 400440BB-05 | Dual BNC to Dual BNC w/ tracer, (5') | 1100 7841 |
| 400440BB-07 | Dual BNC to Dual BNC w/ tracer, (7') | 1100 7842 |
| 400440BB-09 | Dual BNC to Dual BNC w/ tracer, (9') | 1100 7843 |
| 400440BB-10 | Dual BNC to Dual BNC w/ tracer, (10') | 8721 0460 |
| 400440BB-11 | Dual BNC to Dual BNC w/ tracer, (11') | 1105 4902 |
| 400440BB-15 | Dual BNC to Dual BNC w/ tracer, (15') | 914370 |
| 400440BB-19 | Dual BNC to Dual BNC w/ tracer, (19') | 914374 |
| 400440BB-20 | Dual BNC to Dual BNC w/ tracer, (20') | 1108 9990 |
| 400440BB-25 | Dual BNC to Dual BNC w/ tracer, (25') | 8725 9527 |
| 400440BB-30 | Dual BNC to Dual BNC w/ tracer, (30') | 8728 1688 |
| 400440BB-35 | Dual BNC to Dual BNC w/ tracer, (35') | 1100 7846 |
| 400440BB-37 | Dual BNC to Dual BNC w/ tracer, (37') | 914393 |
| 400440BB-40 | Dual BNC to Dual BNC w/ tracer, (40') | 8721 0473 |
| 400440BB-45 | Dual BNC to Dual BNC w/ tracer, (45') | 1100 7848 |
| | | |




Ordering Information:

| rdering Informa | VZ ID # | |
|-----------------|---|-----------|
| 400440DD-01 | Dual 440D to Dual 440D w/ tracer, (1') | 8727 0227 |
| 400440DD-03 | Dual 440D to Dual 440D w/ tracer, (3') | 8725 8439 |
| 400440DD-05 | Dual 440D to Dual 440D w/ tracer, (5') | 1100 7852 |
| 400440DD-07 | Dual 440D to Dual 440D w/ tracer, (7') | 8725 6800 |
| 400440DD-09 | Dual 440D to Dual 440D w/ tracer, (9') | 5700 8378 |
| 400440DD-10 | Dual 440D to Dual 440D w/ tracer, (10') | 1108 9987 |
| 400440DD-15 | Dual 440D to Dual 440D w/ tracer, (15') | 8721 8524 |
| 400440DD-20 | Dual 440D to Dual 440D w/ tracer, (20') | 1108 9988 |
| 400440DD-25 | Dual 440D to Dual 440D w/ tracer, (25') | 8721 8527 |
| 400440DD-30 | Dual 440D to Dual 440D w/ tracer, (30') | 1108 9989 |
| 400440DD-35 | Dual 440D to Dual 440D w/ tracer, (35') | 1100 7857 |
| 400440DD-40 | Dual 440D to Dual 440D w/ tracer, (40') | 8726 0897 |
| 400440DD-45 | Dual 440D to Dual 440D w/ tracer, (45') | 1100 7859 |
| 400440DD-50 | Dual 440D to Dual 440D w/ tracer (50') | 8725 4584 |

150 Cooper Rd. (F-15) W. Berlin, NJ 08091

www.tagcords.com

Telephone: (856) 753-8585 Fax: (856) 768-7645



Application:

The cords shown above are used with the Colt 250* and/or Exfo 635* test set to perform DSL testing.

| Ordering Infori | <u>VZ ID #</u> | |
|-----------------|--|-----------|
| 400250SB | RJ45 to Mini Alligator Clips / Wire Wraps / 463A, (6') | 1104 8037 |
| 400250SJ | RJ45 to Mini Alligator Clips / RJ11, (6') | 1104 8038 |
| 400250SV-08 | RJ45 to Alligator Clips / Wire Wraps, (8') | 1105 0945 |
| 400250DSL | RJ45 to 6P Alligator Clips / RJ11, (6') | 1105 9691 |

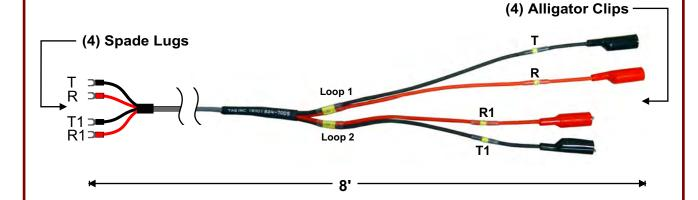
150 Cooper Rd. (F-15) W. Berlin, NJ 08091


www.tagcords.com

Telephone: (856) 753-8585 Fax: (856) 768-7645

Universal 2W/4W Remote HDSL Replacement Cord

4WSL-4A-08





Ordering Information:

VZ ID#

4WSL-4A-08 Universal 2W/4W Remote HDSL Replacement Cord, (8')

1107 2280

150 Cooper Rd. (F-15) W. Berlin, NJ 08091

www.tagcords.com

Telephone: (856) 753-8585 Fax: (856) 768-7645

Wire Placement Pole for Standard Frame



TAG's Wire Placement Pole (WPP-SF) is used to thread Frame Wire on the Main Distribution Frame (MDF) in the Central Offices.

Ordering Information:

WPP-SF Wire Placement Pole for Standard Frame VZ ID#

1107 3239

Wire Reel Brake Replacement



► The WR-102BRK replaces broken and/or worn-out brakes.

Central Office Wire Reels

Ordering Information:

WR-102BRK Cable Reel Brake Assembly

VZ ID# 1104 3381

w/ Grommet & Brake

Rubber Wheel Repair Kit

1104 7974

includes: (4) Rubber Wheels & (4) Retaining Spring Clips

150 Cooper Rd. (F-15) W. Berlin, NJ 08091

WR-102RWK

www.tagcords.com

Telephone: (856) 753-8585 Fax: (856) 768-7645

Apparatus Cases (T1, HDSL, DDS)

Part # **EXT-209**

VZ ID # 1100 7894

Description: T1 Loopback Extender

- Universal interface to all test sets
- Loops signal and simplex current
- Isolates trouble to repeater or cable
- Bantam Jack access eliminates special probes and cables
- Direct metallic bridging allows current, voltage and loop resistance measurements



Part # **EXT-209T**

VZ ID # 1100 7895

Description: T1 Repeater Extender

- Span current test points
- Loops signal and simplex current
- Test repeaters in the field
- Bantam Jack access to monitor/transmit QRSS, 3 in 24 from test sets
- Direct metallic bridging allows current, voltage and loop resistance measurements



T1 / DDS / ISDN Repeater Test Well Available with Bantam or 310 Jacks (see orderina information below) T1 / DDS / ISDN **REPEATER Bantam Jacks** (not included)

| PINS | REPEATER | |
|------------------------|------------|-------------------|
| 3 & 4 | SIDE 1 OUT | |
| 5 & 6 | SIDE 1 IN | |
| 8 & 9 | SIDE 2 OUT | TX RX 130ma (DDS) |
| 11 & 12 | SIDE 2 IN | 60 ma (T1) |
| Repeater Powering Unit | | |

Features:

- T1/DSS/ISDN repeaters fit in test well
- Use BA-RTW-310 / BA-RTW-210 to test T1/DDS/ISDN repeaters before installing in the field

| Ordering information | n |
|----------------------|---|
|----------------------|---|

400210B

BA-RTW-210 T1/DDS/ISDN Repeater Test Well w/ Bantam Jacks

Dual Bantam to Bantam, (6')

T1/DDS/ISDN Repeater Test Well w/ 310 Jacks (not shown) **BA-RTW-310**

400310D Dual 310 to 310, (6') (not shown)

VZ ID# 1100 7905

Call for Pricing 1100 7906

Call for Pricing

150 Cooper Rd. (F-15) W. Berlin, NJ 08091

www.tagcords.com **Telecom Assistance Group**

Telephone: (856) 753-8585 Fax: (856) 768-7645


T1 Wiring Access Board Kit

KIT-239



T1 Wiring Access Board

VZ ID # 1100 7886 (test board only) KIT VZ ID # 1100 7899





Bantam Jacks Plugs into T1, 56KB, HDSL, ISDN Apparatus Cases



(1) # 600209 <u>VZ ID #</u> Carrying Case 1100 7886



(2) # 400210A-03 Bantam to Alligators, (3')

VZ ID#

VZ ID # 700 229 800** ID # is for QTY of 1

Features:

- Enhanced switch settings for Thru, Norm & Loop testing at T1 line repeater apparatus cases
- Metallic access at T1 line repeater slots
- Use with test sets to perform Cable Loss, Resistance or TDR test set to locate load coils

Ordering Information:

VZ ID#

KIT-239 T1 Wiring Access Board Kit

1100 7899

includes: (1) EXT-239E, (2) 400210A-03,

& (1) 600209 - Carrying Case

600209 Carrying Case 1100 7886 EXT-239E T1 Wiring Access Board 1100 7897

150 Cooper Rd. (F-15) W. Berlin, NJ 08091

www.tagcords.com

Telephone: (856) 753-8585 Fax: (856) 768-7645

rax . (850) /68-764

Fig. 1

CXM Test Kit EXT-CXM KIT

The CXM Kit is designed for technicians who test at T1 Line Repeater Housings, such as 818 apparatus cases. (see Fig. 1) *The KIT includes:*



(1) # EXT-238

T1 Line Repeater Access Board

- Plugs in "mini" T1 Line Repeater Slots in 818, 819 apparatus cases or other T1 apparatus cases that house (238/239 type repeaters).
- Provides access to wiring via Bantam Jacks.




(1) # 600209 Carrying Case



Bantam to Bantam, (3') - Red



(1) # 400210BK-03 Bantam to Bantam, (3') - Black





Bantam to Alligator Clips, (3') - Red



(1) # 400210ABK-03

Bantam to Alligator Clips, (3') - Black

Ordering Information:

EXT-CXM KIT CXM Test Kit

includes: (1) EXT-338, (1) 400210RD-03, (1) 400210BK-03,

(1) 400210ARD-03, (1) 400210ABK-03 & (1) 600209

EXT-238 T1 Line Repeater Access Board 1100 7896 600209 Carrying Case 1100 7886

150 Cooper Rd. (F-15) W. Berlin, NJ 08091

www.tagcords.com

Telephone: (856) 753-8585

Fax: (856) 768-7645

Telecom Assistance Group

VZ ID#

1100 7898

ORB - (HDSL/T1) ORB Shelves

TB-231B (w/ Bantam Jacks) or **TB-231** (w/ Pin Jacks) 220 Office Repeater Test Board

Application:

The TB-231B provides metallic access via bantam jacks to test at office repeater card slots. Utilizing standard test sets and bantam test cords, the TB-231B becomes a powerful tool in testing in the Central Office, Remote Terminals, and CEV's. **Note:** The TB-231 provides metallic access via pin jacks commonly used with volt/ohm meters.



Ordering Information:

TB-231B ORB Test Access Board w/ bantam jacks
TB-231 ORB Test Access Board w/ pin jacks





TB-3192B (w/ Bantam Jacks) 3190/3192 Office Repeater Test Board

Application:

The TB-3192B provides metallic test access via bantam jacks or pin jacks in 3190 & 3192 office repeater card slots. The TB-3192B allows test access in the 3190 & 3192 Span Termination System (STS). The TB-3192B becomes a powerful tool in installing and testing 3190 & 3192 card slots for **both HDSL and T1 ORB applications** card slots in Central Offices, Remote Terminals and CEV's.

Ordering Information:

TB-3192B 3190/3192 Office Repeater Test Board w/ bantam jacks

600209 Carrying Case

<u>VZ ID #</u> 1100 7916

1100 7886

ST-3192

3192 Office Repeater Streaker Card (w/ LEDs)

Application:

The ST-3192 provides a quick method to "streak", verify wiring via LEDs, from the 3190 and 3192 Chassis Mechanics backplane. At the frame simply ground the corresponding pins and the ST-3192 will light the LED associated with that connection. The ST-3192 is powered by a 9 volt battery and tests empty card slots in non-powered 3190 and 3192 office repeater card slots.



Ordering Information:

ST-3192 3192 Office Repeater Streaker Card w/ LED's

P-2000 Protected Test Probe w/ LED

1100 7907

1100 7903

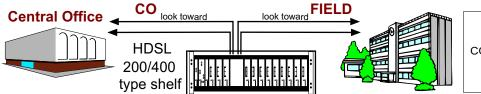
150 Cooper Rd. (F-15) W. Berlin, NJ 08091

www.tagcords.com

Telephone: (856) 753-8585 Fax: (856) 768-7645

HDSL Remote HRU - 200/400 Mechanics

Plugs into Remote HRU HDSL shelves, doublers (200/400 Mechanics)







TB-400

200/400 Shelf HDSL Test Board (w/ Pin Jacks)

Application:

The TB-400 (pin jacks) provides metallic access to wiring in 200/400 HDSL type shelves. It allows the technician to verify and test wiring towards the CO and CPE. Easy testing before turn-up dates. With test equipment, a technician can quickly identify opens, shorts, crosses and transmit & receive signals between the shelf and CO or CPE.

Ordering Information:

TB-400 HSDL-HRU Wiring Access Board w/ Pin Jacks

<u>VZ ID #</u> 1100 7917



TB-400B

200/400 Shelf HDSL Test Board (w/ Bantam Jacks)

Application:

The TB-400B (bantam jacks) provides metallic access wiring in 200/400 HDSL type shelves. It allows the technician to verify and test wiring towards the CO and CPE. Easy testing before turnup dates. With test equipment, a technician can quickly identify opens, shorts, crosses, and transmit & receive signals between the shelf and CO or CPE.

Ordering Information:

TB-400B HSDL-HRU Wiring Access Board w/ Bantam Jacks

<u>VZ ID #</u> 1100 7918

150 Cooper Rd. (F-15) W. Berlin, NJ 08091

www.tagcords.com

Telephone: (856) 753-8585 Fax: (856) 768-7645

AFC

DMAX 1120 Streaker / Test Kit



(1) # ST-DMAX1120

AccessMax - DMAX 1120 Streaker Card (w/ LEDs)



<u>VZ ID #</u> 1103 8362

(Streaker Card)

(Test Kit)

Application:

The ST-DMAX1120 is utilized by installers to quickly and easily verify wiring from the backplane of the DMAX 1120 to the DSX-1 or cross-connect Frame. Easy access via the test board eliminates slower methods of testing. The "streaker" test determines whether or not the DMAX card slots are properly connected through the interconnect wiring.



TAG INC

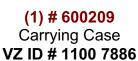
856-753-8585



(1) # P-2000

Continuity Test Probe w/ LED

<u>VZ ID #</u> 1100 7903



Approx.
Dimensions:
5" (H) x 16" (L)

VZ ID#

Ordering Information:

ST-DMAX1120 AccessMax - DMAX 1120 Streaker Card w/ LEDs 1103 8363

D1120KIT-01 DMAX 1120 Streaker / Test Kit 1103 8362

includes: (1) ST-DMAX1120, (1) P-2000 & (1) 600209

150 Cooper Rd. (F-15) W. Berlin, NJ 08091

www.tagcords.com

Telephone: (856) 753-8585 Fax: (856) 768-7645

General Bandwidth

G6 Standard Streaker / Test Kit

KIT VZ ID # 1103 7481



(1) # STB-G6TPMDS1

G6 TPM Streaker / Test Board Combo

for 10 DS1 Circuits (w/ LEDs and Bantam Jacks)

Application:

The STB-G6TPMDS1 is a *combination* streaker and test board used in the TPM card slots of the General Bandwidth (G6) system.

As a "Test Board" - the STB-G6TPMDS1 provides Bantam Jack access to the 10 DS1 circuits of the TPM card slots. The STB-G6TPMDS1 is ideal for checking wire assignments and pretesting before G6 turn-up dates. With test equipment, a technician can quickly identify opens, shorts, crosses and transmit and receive T1 signals between the G6 and DSX-1.

As a "<u>Streaker</u>" - the STB-G6TPMDS1 also provides a quick method to "streak", verify wiring via LEDs, from the General Bandwidth backplane to the DSX-1. At the DSX, simply ground the corresponding pins and the STB-G6TPMDS1 will light the LED associated with that connection.

(1) # 400210RD (VZ ID # 1104 3640)

(1) # 400210BK (VZ ID # 1104 3639)

Bantam to Bantam DS1 Test Cord (Tx) - Red, (6')

Bantam to Bantam DS1 Test Cord (Rx) - Black, (6')



(1) # 400210ARD

Bantam to Alligator Clips DS1 Test Cord - Red, (6')



(1) # 400210ABK

Bantam to Alligator Clips DS1 Test Cord - Black, (6')



(1) # P-2000 (VZ ID # 1100 7903) Protected (-48V) Test Probe w/ LED, (6')



Protected (-48V) Test Probe W/ LED, (6

Ordering Information:

G6 Standard Streaker / Test Kit

includes: (1) STB-G6TPMDS1, (1) 400210RD, (1) 400210BK, (1) 400210ARD, (1) 400210ABK, (1) P-2000, (1) 400409 & (1) 600209XL

Approx. Dimensions:

16" (H) x 20" (L)

(1) # 600209XL
Carrying Case
(VZ ID # 1103 6239)
(case only)

<u>VZ ID #</u> 1103 7481

150 Cooper Rd. (F-15) W. Berlin, NJ 08091

Pin Plug to Alligator, (6')

G6TPMKIT-02

www.tagcords.com

oup

Fax: (856) 768-7645

Telephone: (856) 753-8585

Lucent (ALU) - Avaya

TB-86B

"DDM Plus" Office Repeater Test Board

(w/ Bantam Jacks)

<u>VZ ID #</u> 1100 7919





ST-DDM-2

DDM-2000 Low Speed (4 DS1) Streaker Card (w/ LEDs)

<u>VZ ID #</u> 1100 7910

| Ordering Infor | Ordering Information: VZ I | |
|----------------|--|--------------------------|
| TB-86B | "DDM Plus" Office Repeater Test Board (w/ Bantam Jacks) | 1100 7919 |
| ST-86 | "DDM Plus" Streaker Kit (not shown) includes: (1) TB-86 ("DDM Plus" Test Board w/ Pin Jacks) & | 1100 7908 |
| ST-DDM-2 | DDM-2000 Low Speed (4 DS1) Streaker Card (w/ LEDs) | 1100 7910 |
| TB-D4 | D4/SLC-96 Test Board (not shown) (w/ Pin Jacks) | 1100 7920 |
| TB-DDM-2 | DDM-2000 Low Speed (4 DS1) Test Board (not shown) (w/ Bantam Jacks) | 1100 7890 |
| STB-SERIES 5 | Series 5 LED Test Board (not shown) | VZ EAST # 700 249 577 |
| ST-SLC96-D4 | D4/SLC-96 LED Test Board (not shown) | 700 249 576 |

150 Cooper Rd. (F-15) W. Berlin, NJ 08091

www.tagcords.com

Telephone: (856) 753-8585 Fax: (856) 768-7645

Fujitsu



ST-F4100ESDS1

Fujitsu Flashwave 4100ES DS1 Streaker Card (w/ LEDs)

Application:

The ST-F4100ESDS1 provides a guick method to verify wiring via LEDs ("streak") from the Fujitsu FLASHWAVE 4100ES DS1 slots to the DSX-1. The ST-F4100ESDS1 verifies wiring continuity of 28 DS1 circuits. At the DSX-1, using bantam to alligator clips, simply ground the corresponding pins and the ST-F4100ESDS1 will light the LED associated with that connection.



TB-F4100ESDS1

Fujitsu Flashwave 4100ES DS1 Test Board (w/ Bantam Jacks)

Application:

The TB-F4100ESDS1 provides metallic access to 28 DS1 circuits via bantam jacks to perform continuity and signal acceptance testing from the Fujitsu FLASHWAVE 4100ES DS1 slots to the DSX-1. Using a T1 test set, the tester can transmit and receive T1 signals to verify cable acceptance and continuity.



TB-F4100ESDS3

Fujitsu Flashwave 4100ES DS3 Test Board (w/ 440A Jacks)

Application:

The TB-F4100ESDS3 provides metallic access to the three (3) DS3 circuits via 440A jacks from the FLASHWAVE 4100ES DS3 card slot to the DSX-3/4.



TB-F4100ESDS3-8

Fujitsu Flashwave 4100ES DS3 Test Board (w/ 440A Jacks)

Application:

The TB-F4100ESDS3-8 provides metallic access to the eight (8) DS3 circuits via 440A jacks from the FLASHWAVE 4100ES DS3 card slot to the DSX-3/4.



Fuiitsu Flashwave 4100ES BITS

Streaker/Test Board (w/ LEDs and Bantam Jacks)

Application:

The STB-F4100ESBITS provides both continuity testing and jack access for signal acceptance testing from the BITS card slot to the cross-connect wiring points.

150 Cooper Rd. (F-15) W. Berlin, NJ 08091

www.tagcords.com

Telephone: (856) 753-8585 Fax: (856) 768-7645

Adtran

"Total Access 5000"



ST-T5K-DS1

Adtran TA5000 DS1 Streaker Card (Can be used for both 32 port DS1 & 32 port DS1 Voice Gateway) (w/ 128 LEDs)

Application:

The ST-T5K-DS1 provides a quick method to "streak", verify wiring via LEDs, from the backplane of the Adtran TA5000 (1187400L1) to the DSX-1. At the DSX-1 simply ground the corresponding pins and the ST-T5K-DS1 will light the LED associated with that connection.

Ordering Information:

ST-T5K-DS1 Adtran TA5000 DS1 Streaker Card 460230 Carrying Case (9" (H) x 16" (L)) <u>VZ ID #</u> 1128 4266

1101 5232

ST-T5K-SPLTRA

Adtran TA5000 ADSL Splitter Streaker Card 32 Port (w/ 128 LEDs)

Application:

The ST-T5K-SPLTRA provides a quick method to "streak", verify wiring via LEDs, from the backplane of the Adtran TA5000 (1187450L1, 1187450G1) to the Frame. At the Frame simply ground the corresponding pins and the ST-T5K-SPLTRA will light the LED associated with that connection.



Ordering Information:

KIT-T5K-SPLTRA Adtran TA5000 ADSL Splitter Streaker Kit

includes: (1) ST-T5K-SPLTRA, Streaker Card

(1) 400409, Pin Plug to Alligator, (6') (VZ ID # 700 258 549)

(1) P-2000, Protected (-48V) Test Probe w/ LED, (6')

(1) 460230, Carrying Case (VZ ID # 1101 5232)

 ST-T5K-SPLTRA
 Adtran TA5000 ADSL Splitter Streaker Card
 1110 0938

 P-2000
 Protected (-48V) Test Probe w/ LED, (6')
 1100 7903

 460230
 Carrying Case (9" (H) x 16" (L))
 1101 5232

150 Cooper Rd. (F-15) W. Berlin, NJ 08091

www.tagcords.com

Telephone: (856) 753-8585 Fax: (856) 768-7645

Telecom Assistance Group

KIT VZ ID#

1110 0581

DS1/DS3 Cord Kit DS1 (T1 Cords) DS3 (T3 Cords) **Bantam Jack on Test Set** 440A Jack (Weco560A) on Test Set (1) Bantam to Bantam, (8') - Red #400210RD-08 (1) 440A to 440A, (8') - Red #400440ARD-08 (1) Bantam to Bantam, (8') - Black #400210BK-08 (1) 440A to 440A, (8') - Black #400440ABK-08 (1) Bantam to Alligator Clips, (8') - Red # 400210ARD-08 (1) 440A to 358A (8') - Red # 440358ARD-08 (1) Bantam to Alligator Clips, (8') - Black # 400210ABK-08 (1) 440A to 358A (8') - Black #440358ABK-08 (1) Bantam to Protector, (8') - Red # 400210SRD-08 (1) 440A to BNC (8') - Red #400440BRD-08 (1) Bantam to Protector, (8') - Black # 400210SBK-08 (1) 440A to BNC (8') - Black # 400440BBK-08 (1) Bantam "Y" to RJ48 -T1, (8') # 400248 (1) 8 Pocket Carrying Case # TCC-001P



- (1) Bantam to 310 Adapter Red # 400239RD
- (1) Bantam to 310 Adapter Black # 400239BK

Ordering Information: 2209KIT DS1/DS3 KIT

150 Cooper Rd. (F-15) W. Berlin, NJ 08091

www.tagcords.com

Telephone: (856) 753-8585 Fax: (856) 768-7645

DSX-3 Test Cord Kit

BA-DSX3



Cord Kit for DSX-3/4 Testing

(1) # 400440ARD-08

440A to 440A, (8') - Red

VZ ID # 1100 7951





(1) # 400440ABK-08

440A to 440A, (8') - Black VZ ID # 1100 7950







(1) # 440358ABK-08

(1) # 440358ARD-08

440A to 358, (8') - Red

VZ ID # 1100 7955

440A to 358, (8') - Black VZ ID # 1100 7954



440A to BNC, (8') - Red VZ ID # 1100 7953





(1) # 400440BBK-08

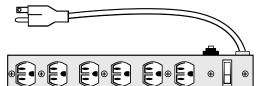
440A to BNC, (8') - Black VZ ID # 1100 7952





(1) # 400704

Surge Suppressor - Outlet Power Strip



Ordering Information:

BA-DSX3

DSX-3 Test Cord Kit

includes: (1) 400440ARD-08, (1) 400440ABK-08,

- (1) 400440BRD-08, (1) 400440BBK-08,
- (1) 440358ARD-08, (1) 440358ABK-08,
- (1) 400704 & (1) TCC-001P -Carrying Case



150 Cooper Rd. (F-15) W. Berlin, NJ 08091

www.tagcords.com

Telephone: (856) 753-8585

T1/T3 VeEX Test Cord Kit

KIT-VXT1T3



T1/T3 Test Cord Kit for use with VeEX MTX150-10G Test Set

-Individual items can also be ordered-


Provides a carrying case with all the cords that a "Tech" needs in the field

8 Pouch Carrying Case # TCC-001P

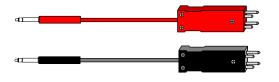
- (1) Bantam to Bantam, (8') Red #400210RD-08
- (1) Bantam to Bantam, (8') Black #400210BK-08



- (1) Bantam to Alligators, (8') Red # 400210ARD-08
- (1) Bantam to Alligators, (8') Black # 400210ABK-08



- (1) Bantam to Protector, (8') Red # 400210SRD-08
- (1) Bantam to Protector, (8') Black # 400210SBK-08



(1) Bantam "Y" to RJ48 -T1, (8') # 400248Y



- (1) 358A to BNC, (8') Red #400358BRD-08
- (1) 358A to BNC, (8') Black #400358BBK-08



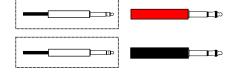
- (1) 440A to BNC (8') Red #400440BRD-08
- (1) 440A to BNC (8') Black # 400440BBK-08



(1) RJ45 to RJ45, 1Gb Ethernet Cable (10') # 400445E-10



- (1) Bantam to 310 Adapter- Red # 400239RD
- (1) Bantam to 310 Adapter- Black # 400239BK



Ordering Information:

KIT-VXT1T3

T1/T3 VeEX Test Cord Kit




150 Cooper Rd. (F-15) W. Berlin, NJ 08091

www.tagcords.com

Telephone: (856) 753-8585 Fax: (856) 768-7645

Protector to MLT Test Box

400301MLT



TAG's MLT Load/Test Box (400301MLT) provides a convenient and easy means to **Test** with **MLT** on **New Installs** and **Calibrate "Loop" Resistance.**

Simply plug the MLT Load/Test Box on the circuit to test with MLT. Establish communication with a MLT tester to verify results.

Note: TAG offers a "Hands Free" Telephone Set (WT-1K) for added convenience. A sturdy switch on the MLT Load/Test Box allows selecting the following tests:

- Tip to Ring Short
- Ring to Ground (10K)
- Tip to Ring Load (10K)
- Ringer Test Load (>.75A)
- Tip to Ground (10K)
- ROH (Receiver off Hook)

Switch w/ Off Hook Impedance

The MLT Load/Test Box plugs to various interface points for ease of testing with MLT. The 400301MLT can be equipped with "coil access" at the RT, RJ11 access at the NID or alligator clips for general purpose.

Ordering Information:

VZ ID#

400301MLT

Protector to MLT Test Box

1100 7882

150 Cooper Rd. (F-15) W. Berlin, NJ 08091

www.tagcords.com

Telephone: (856) 753-8585 Fax: (856) 768-7645

Remote Network Cable Tester w/ Tone Generator

CAT-107G



Cable Test Features:

Displays: • Short

- Reversed
- Miswired
- Split Pairs


Tone Generator* Features:

- Verification of Shield Integrity
- Puts Tracer Tone on Cable

* Tone Generator function requires customer supplied Cable Tracing Probe

Additional Features:

- Specially designed Remote Unit that enables one person to test installed cables
- Easy to read Fault Display and high speed testing
- Debug mode for detailed fault identification results
- Auto Sleep Mode and Power Off Switch to decrease power consumption
- Low Battery Indicator
- Uses (4) four AAA batteries





Includes: Soft Vinyl Carrying Pouch & Remote Terminating Cable

Application:

The CAT-107G is a small hand-held cable tester, which enables network professionals to quickly and easily verify the integrity of ethernet twisted pair cables for open pairs, shorted pairs, reversed pairs, crossed pairs and split pairs. Push the TEST button and the CAT-107G will automatically scan for any existing faults in your cable. The specially designed remote terminator is provided for one-person testing of installed cables. The tone generator function can be used to send a signal through installed cables which can be traced with most cable tracers on the market.

Ordering Information:

VZ ID# 1132 2736

CAT-107G

Remote Network Cable Tester w/ Tone Generator

includes: (1) Carrying Pouch, (1) Remote Terminating Cable & (4) AAA Batteries

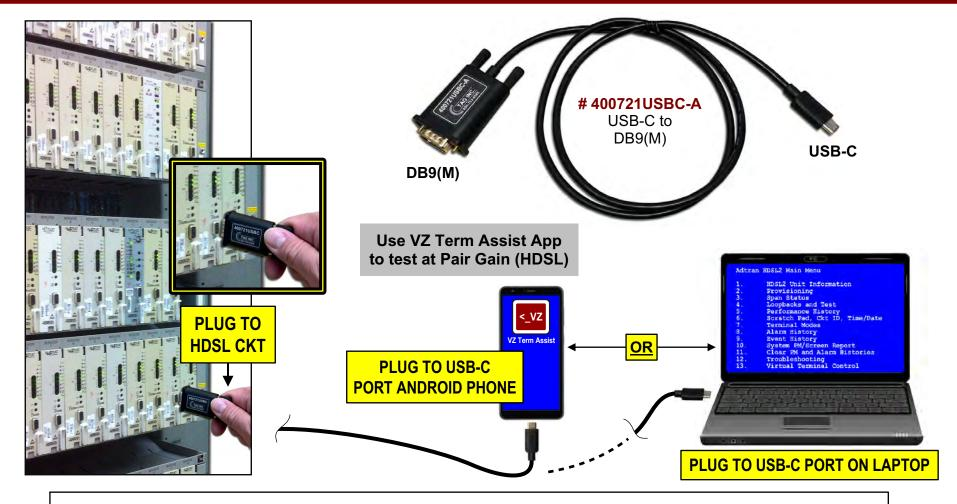
150 Cooper Rd. (F-15) W. Berlin, NJ 08091

www.tagcords.com

Telephone: (856) 753-8585 Fax: (856) 768-7645

USB-C to DB9 Pin (male) - (Android & Laptop Compatible)

400721USBC-A



Ordering Information:

400721USBC-A USB-C to DB9 Pin (male) - (Android & Laptop Compatible), (3')

<u>VZ ID #</u>

7500 5061

150 Cooper Rd. (F-15) W. Berlin, NJ 08091 www.tagcords.com

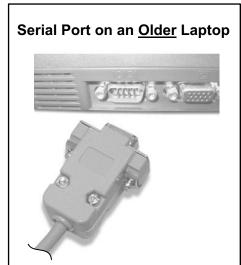
Telecom Assistance Group

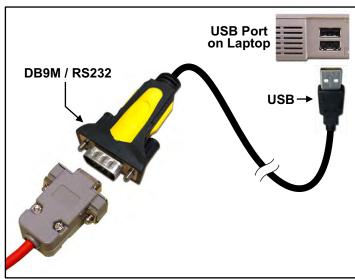
Telephone: (856) 753-8585

DB9M / RS232 to USB Adapter Cable

Need access to a Serial Port on your Laptop?

TAG's Adapter Cable will convert your Laptop's USB Port into a Serial Port!





System Requirements:

- Supports Windows_® 2000 / XP / Server 2008 / Vista / 7 / 8 / 10
- Available USB Port

Application:

Plug the USB connector into your computer and the serial connector into your serial device to exchange files, data and more.

#T-USBFD
USB Flash Drive
(4GB)
(order separately)





Ordering Information:

DB9M/RS232 to USB Adapter Cable

<u>VZ ID #</u> 1135 9653

* (**NEW** Windows 10 Version)

400721USB*

Supports Windows @ 2000 / XP / Server 2008 / Vista / 7 / 8 / 10

T-USBFD

4GB USB Flash Drive

1128 5359

150 Cooper Rd. (F-15) W. Berlin, NJ 08091

www.tagcords.com

Telephone: (856) 753-8585 Fax: (856) 768-7645


Laptop Cord Kit

KIT-LAPVZKO



(1) # 400720MM

DB9M to DB9M, (10') VZ ID # 1128 5350



DB25M to DB25M, (6') VZ ID # 8702 8149



(1) # 400703

DB9F to DB25M, (6') VZ ID # 8702 8151



(1) # 400448-06

RJ48 to RJ48 Ethernet Cable, (6') VZ ID # 1128 5351



(1) # 400448XP

RJ48 to RJ48 Ethernet Crossover Cable, (10')

VZ ID # 1128 5352



(1) # 600209

Carrying Case VZ ID # 1100 7886

Approx. Dimensions: 5" (H) x 16" (L)



(1) # 400700

DB25F Gender Changer VZ ID # 8722 5617



(1) # 400700N

DB25F Gender Changer (NULL) VZ ID # 8726 2699



(1) # 400709S

DB9F Gender Changer VZ ID # 8722 6870



(1) # 400709FN

DB9F Gender Changer (NULL) VZ ID # 8722 6868



(1) # RJ48-C

RJ48 Coupler VZ ID # 1128 5348



(1) # 400721USB

DB9M/RS232 to USB Adapter Cable (includes driver software)

VZ ID # 1135 9653

Ordering Information:

KIT-LAPVZKO Laptop Cord Kit

includes: (1) 400720MM, (1) 400705, (1) 400703, (1) 400448-06,

(1) 400448XP, (1) 400700, (1) 400700N, (1) 400709S, (1) 400709FN, (1) RJ48-C, (1) 400721USB & (1) 600209

150 Cooper Rd. (F-15) W. Berlin, NJ 08091

www.tagcords.com

Telephone: (856) 753-8585

Fax: (856) 768-7645

Telecom Assistance Group

VZ ID # (KIT)

1128 5349

Verizon Approved - Fiber Optic Test Cord Kit 2

FOTC-KIT2

Fiber Optic Test Cords Included in Kit:

Carrying Case included with Kit



(2) 430773UAM-03

SC/APC to LC/UPC, Singlemode Simplex, 3.0mm yellow, Test Cord, 3 Meters



(2) 430766AAM-03

SC/APC to SC/APC, Singlemode Simplex, 3.0mm yellow, Test Cord, 3 Meters



(2) 430773AAM-03

SC/APC to LC/APC, Singlemode Simplex, 3.0mm yellow, Test Cord, 3 Meters



(2) 430766AM-03

SC/APC to SC/UPC, Singlemode Simplex, 3.0mm yellow, Test Cord, 3 Meters



(2) 430779AM-03

SC/APC to ST/UPC, Singlemode Simplex, 3.0mm yellow, Test Cord. 3 Meters

(2) 430770AM-03

SC/APC to FC/UPC, Singlemode Simplex, 3.0mm yellow,

Test Cord, 3 Meters

Fiber Optic Adapters Included in Kit:

(1) 400766C

SC to SC Simplex **UPC** Coupler

(1) 400766AC

SC to SC Simplex **APC Coupler**

(1) 400781C

LC to LC Simplex **UPC** Coupler

(1) 400781AC

LC to LC Simplex APC Coupler





(1) 400758C

ST to ST Simplex **UPC** Coupler



(1) 400752C

FC to FC Simplex **UPC** Coupler



(1) 400756C

D4 to D4 Simplex UPC Coupler



Ordering Information:

FOTC-KIT2

Fiber Optic Test Cord Kit 2

includes: (14) Test Cords, (7) Adapters & (1) Carrying Case (not shown)




(2) 430778AM-03

SC/APC to D4/UPC, Singlemode Simplex, 3.0mm yellow, Test Cord, 3 Meters

150 Cooper Rd. (F-15) W. Berlin, NJ 08091

www.tagcords.com **Telecom Assistance Group** Telephone: (856) 753-8585



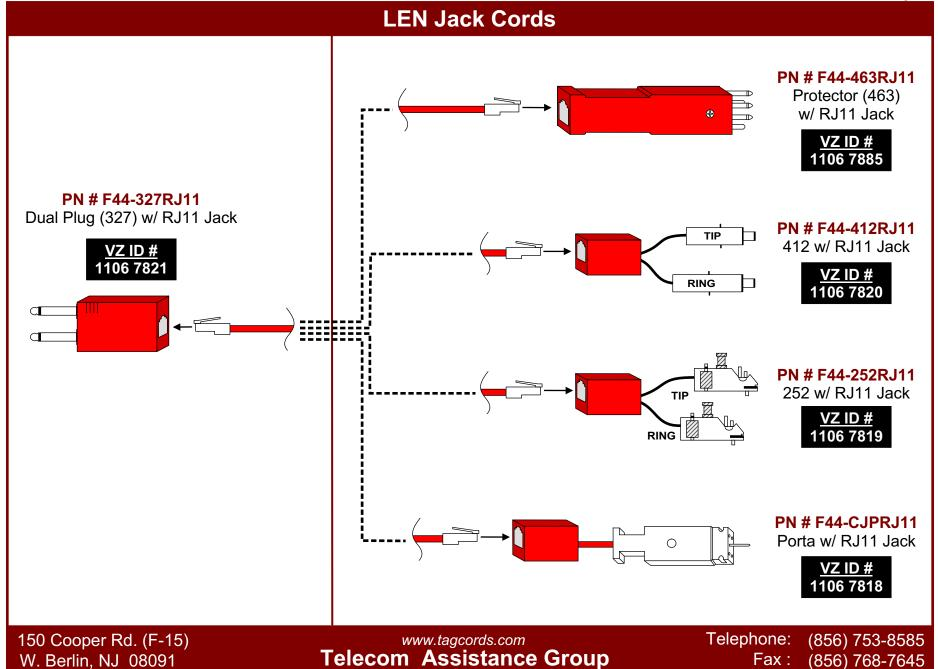
- ▶ Available with 2.5mm (TFS-208) & 1.25mm (TFS-210) receptacles for singlemode and multimode fibers
- ▶ The TFS-208 accepts any connector with a 2.5mm ferrule including SC, ST & FC connectors
- ▶ The TFS-210 accepts any connector with a 1.25mm ferrule including LC connectors

| Ordering Information: | | VZ ID# |
|-----------------------|---|-----------|
| TFS-208 | Tag Fiber Streaker (2.5mm) - includes: (1) carrying case & (2) AAA batteries | 1105 1182 |
| TFS-210 | Tag Fiber Streaker (1.25mm) - includes: (1) carrying case & (2) AAA batteries | 1105 2921 |
| 400766DM-05 | SC to SC, Singlemode Duplex, 2.0mm yellow, UPC, (5 meters) - (not shown) | 1108 9995 |
| 400766DM-10 | SC to SC, Singlemode Duplex, 2.0mm yellow, UPC, (10 meters) - (not shown) | 1108 9994 |
| 400771DM-05 | SC to ST, Singlemode Duplex, 2.0mm yellow, UPC, (5 meters) - (not shown) | 1108 9993 |
| 400771DM-10 | SC to ST, Singlemode Duplex, 2.0mm yellow, UPC, (10 meters) - (not shown) | 1108 9992 |

150 Cooper Rd. (F-15) W. Berlin, NJ 08091 www.tagcords.com

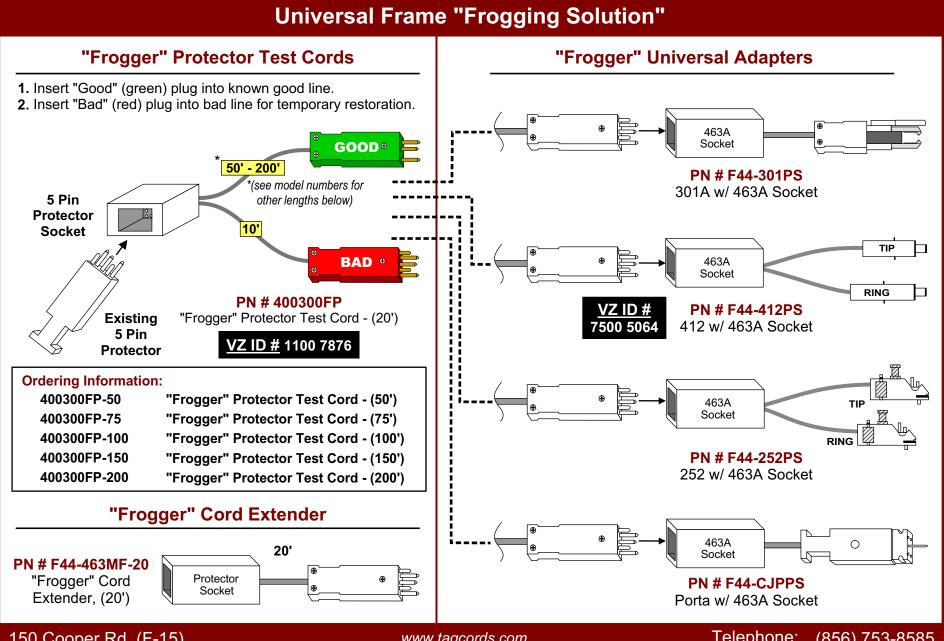
Telecom Assistance Group

Telephone: (856) 753-8585



(856) 768-7645

Fax:



150 Cooper Rd. (F-15) W. Berlin, NJ 08091 www.tagcords.com

Telecom Assistance Group

Telephone: (856) 753-8585 Fax: (856) 768-7645

2023 Verizon ID\Master\53vz_r34.dsf (07/11/23)

SS7 Audit Kit SS7-KIT

KIT VZ Material ID # 1105 3270

Dummy Plugs

QTY / PN # / DESC. (not to scale)

(20) 310DP 310 Dummy Plug

(20) 210DP Bantam Dummy Plug

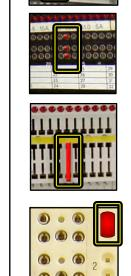
(8) 800DP 800 DSX Dummy Plug

(10) 453ADP 453A Dummy Plug











- Plugs into vacant 310 (PN # 310DP), bantam (PN # 210DP), 800 DSX (PN # 800DP) or 453A (PN # 453ADP) jacks
- Used to prevent accidental insertion / disruption of the circuit
- Identifies special circuits (i.e. SS7 circuits)

| Protective | Caps | Carrying Case Included | |
|--|-----------|------------------------|----------------|
| QTY / PN # Descri | | ion | (not to scale) |
| (50) SS7-2P | SS7 2 Pin | Cap (1/2) | A |
| (50) SS7-3P | SS7 3 Pin | SS7 3 Pin Cap (5/8) | |
| (24) SS7-6P | SS7 6 Pin | Cap (1 3/8) | A |
| Placed over wire wrap terminals at MDF Frames Identifies special circuits (i.e. SS7 circuits) | | | |

| 10 | hels | & Tan | e |
|----|------|-------|---|

| PN# | Description / QTY | (approx. size) |
|-----------|---|----------------------------|
| SS7-LB1 | SS7 Labels, (SM) <u>VZ ID #</u> : 1105 6750 (QTY of | 550) |
| SS7-LB2 | SS7 Labels, Rectangle (SI <u>VZ ID #</u> : 1110 1991 (QTY or | |
| SS7-LB3 | SS7 Labels, Rectangle (LC VZ ID #: 1110 1992 (QTY of | |
| SS7-LBL3B | SS7 Labels, Rectangle (XLG) VZ ID #: 1126 2947 (QTY of 25) | CRITICAL SS7 CIRCUIT |
| SS7-TAG | SS7 Threaded Tag VZ ID #: 1128 0030 (QTY of 50) | CRITICAL SS7 |

150 Cooper Rd. (F-15) W. Berlin, NJ 08091 www.tagcords.com

Telecom Assistance Group

Telephone: (856) 753-8585

Portable "R" - HDSL Test Unit Kit

RHDSL-BST01

RHDSL-BST01

Portable "R" - HDSL Test Unit Kit

VZ ID # (KIT) 1137 1496

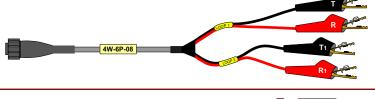


(1) # 600509 Carrying Case



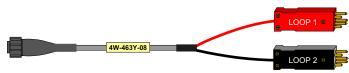
(1) # 4W-6P-08

Female Lock Plug to (4) 6P Alligator Clips, (8')



(1) # 4W-463Y-08

Female Lock Plug to 5 Pin "Y" Protector, (8')



Ordering Information:

RHDSL-BST01 Portable "R" - HDSL Test Unit Kit (w/ 6P Alligators) includes: (1) T-RHDSL, (1) 4W-6P-08, (1) 4W-463Y-08 & (1) 600509

| T-RHDSL | Portable "R" - HDSL Test Unit (requires test cords) | 1104 3643 |
|------------|---|-----------|
| 4W-463Y-08 | Female Lock Plug to 5 Pin "Y" Protector, (8') | 1104 3645 |
| 600509 | Carrying Case | 1104 3641 |
| 4W-6P-16 | Female Lock Plug to (4) 6P Alligator Clips, (16') | 1131 4133 |
| 4W-A-08 | Female Lock Plug to (4) Std Alligator Clips, (8') | 1104 3644 |
| RHDSL-KIT4 | Portable "R" - HDSL Test Unit Kit (w/ Standard Alligators) includes: (1) T-RHDSL, (1) 4W-A-08, (1) 4W-463Y-08 & (1) 600509 | 1104 3646 |


150 Cooper Rd. (F-15) W. Berlin, NJ 08091

www.tagcords.com

Telephone: (856) 753-8585 Fax: (856) 768-7645

Portable "C" - HDSL Powering Test Unit Kit

PHTUC-KIT01VZ



Ordering Information:

PHTUC-KIT01VZ Portable "C" - HDSL Powering Test Unit Kit

Includes: (1) PHTUC-01, (1) 4C-6P-08 & (1) 600510- Carrying Case

VZ ID # (KIT) 1104 3635

Additional Accessories Available VZ ID# 4C-463Y-08 1104 3638 Male Lock Plug to 400210BK 5 Pin "Y" Protector, (8') Bantam to Bantam - Black, (6') VZ ID# 4C-PORTY-08 1104 3639 Male Lock Plug to Porta "Y", (8') 400210RD 4C-412Y-08 Bantam to Bantam - Red, (6') Male Lock Plug to VZ ID# 412 "Y", (8') 1104 3640

150 Cooper Rd. (F-15) W. Berlin, NJ 08091

www.tagcords.com

Telecom Assistance Group

Fax: (856) 768-7645

Telephone: (856) 753-8585

GTD5 Terminal Replacements - Dual Session

Model:

TT-DCAG5



Includes:

- (1) 17" Flat Screen Monitor
- (1) Dumb Terminal Controller
- (1) TT-MTG5 (Vertical Mounting Kit)
- (1) Keyboard
- (1) Quick Guide
- (2) 400701, (DB25M Gender Changer)



SPECIFICATIONS

- VT-100 COMPATIBLE
- DUAL RS-232 INPUTS
- PRINTER OUTPUT
- LOW POWER

Printer Port Type:



Parallel *

* If a Serial Port is needed, please order the KIT, # TT-DCAG5-KIT1 which includes a Parallel to Serial Adapter # TT-PSA.

Ordering Information:

TT-DCAG5 Dual Craft Access System - GTD5

includes: (1) 17" Flat Screen Monitor, (1) Keyboard,

(1) Dual Session Dumb Terminal Controller, (1) Quick Guide

(1) # TT-MTG5 (Vertical Mounting Kit (VZ ID # 1118 4320)) &

(2) # 400701 (DB25M Gender Changer)

TT-DCAG5-KIT1 Dual Craft Access System - GTD5 Kit

includes: (1) 17" Flat Screen Monitor, (1) Keyboard,

(1) Dual Session Dumb Terminal Controller, (1) Quick Guide,

(1) # TT-MTG5 (Vertical Mounting Kit (VZ ID # 1118 4320))

(2) # 400701 (DB25M Gender Changer) &

(1) # TT-PSA**

(Parallel to Serial Printer Adapter w/ AC Power Pack) **not shown

.....

Replacement Power Pack for GTD5 Terminal, 5VDC (not shown) 1136 2015

KIT VZ ID#

1118 4321

150 Cooper Rd. (F-15) W. Berlin, NJ 08091

TT-DCA5-PP

www.tagcords.com

Telephone: (856) 753-8585 Fax: (856) 768-7645

Siemens EWSD OMT* Terminal Replacements











Model:

TT-DCAOMT

- (1) 17" Flat Screen Monitor
- (1) EWSD® OMT® Controller
- (1) Keyboard
- (1) TT-MOUSEPS (Optical Mouse)
- **(1) 400700** (DB25F Gender Changer)

Back of Terminal Controller:



Ordering Information:

TT-DCAOMT Siemens EWSD OMT Craft Access System

includes: (1) 17" Flat Screen Monitor,

(1) Keyboard, (1) EWSD OMT Controller,

(1) # TT-MOUSEPS & (1) # 400700

TT-MOUSEPS Optical Mouse Replacement 1128 4343

TT-DCA5-PP Replacement Power Pack for EWSD Terminal, 5VDC 1136 2015

150 Cooper Rd. (F-15) W. Berlin, NJ 08091

www.tagcords.com

Telephone: (856) 753-8585 Fax: (856) 768-7645

Telecom Assistance Group

<u>VZ ID #</u> 1129 0638

DSC CS1 (CS1L) Terminal Replacements - Dual Session



Model:

TT-DCACS1

(1) 17" Flat Screen Monitor

- (1) Dumb Terminal Controller
- (1) Keyboard
- (1) Quick Guide
- (2) 400701 (DB25M Gender Changer)



SPECIFICATIONS

- VT-100 COMPATIBLE
- DUAL RS-232 INPUTS
- PRINTER OUTPUT
- LOW POWER

Printer Port Type:



Parallel *

* if a Serial Port is needed, please order # TT-PSA, VZ ID # 1118 2239

Ordering Information:

TT-DCACS1 **Dual Craft Access System - DSC CS1 (CS1L)**

includes: (1) 17" Flat Screen Monitor, (1) Keyboard,

(1) Dumb Terminal Controller, (1) Quick Guide &

(2) # 400701 - DB25M Gender Changer

TT-DCA5-PP Replacement Power Pack for Terminal, 5VDC (not shown) 1136 2015

150 Cooper Rd. (F-15) W. Berlin, NJ 08091

Telephone: (856) 753-8585 www.tagcords.com

Fax: (856) 768-7645

Telecom Assistance Group

<u>VZ ID #</u> 1131 5066

5ESS Terminal Replacements - Dual Session

Model:

TT-DCAPCE



Includes:

- (1) 17" Flat Screen Monitor
- (1) Dumb Terminal Controller
- (1) Keyboard
- (1) Quick Guide
- (2) 400701, (DB25M Gender Changer)



SPECIFICATIONS

- VT-100 COMPATIBLE
- DUAL RS-232 INPUTS
- PRINTER OUTPUT
- LOW POWER

Printer Port Type:



Parallel *

* If a Serial Port is needed, please order the 5ESS KIT, # TT-DCAPC-ESSKIT which includes a Parallel to Serial Adapter # TT-PSA.

Ordering Information:

TT-DCAPCE Dual Craft Access System - 5ESS

includes: (1) 17" Flat Screen Monitor, (1) Keyboard,

(1) Dual Session Dumb Terminal Controller, (1) Quick Guide &

(2) # 400701 (DB25M Gender Changer)

TT-DCAPC-ESSKIT Dual Craft Access System - 5ESS Kit

includes: (1) 17" Flat Screen Monitor, (1) Keyboard,

(1) Dual Session Dumb Terminal Controller, (1) Quick Guide,

(2) # 400701 (DB25M Gender Changer) &

(1) # TT-PSA**

(Parallel to Serial Printer Adapter w/ AC Power Pack) **not shown

TT-DCA5-PP Replacement Power Pack for 5ESS Terminal, 5VDC (not shown) 1136 2015

150 Cooper Rd. (F-15) W. Berlin, NJ 08091

www.tagcords.com

Telephone: (856) 753-8585 Fax: (856) 768-7645

Telecom Assistance Group

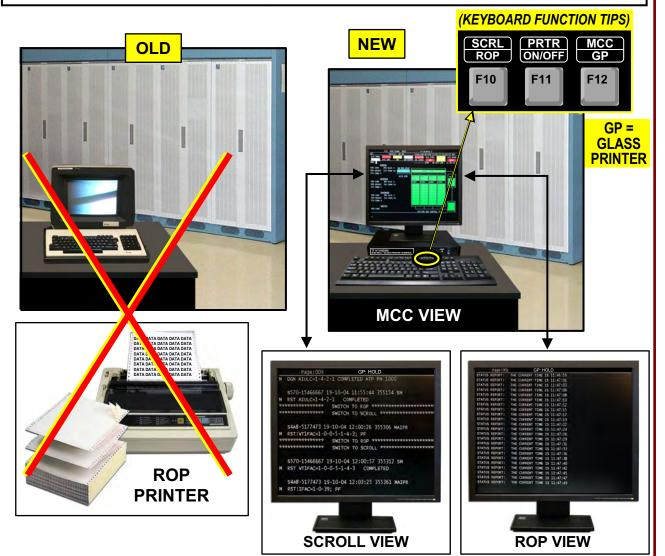
1118 2245

5ESS MCC Terminal w/ "Glass Printer" Feature

NEW "Glass Printer" Feature allows Capture of ROP & Scroll Reports

Benefits:

- CAPTURE SCROLLING REGION & ROP INFORMATION WITHOUT PAPER
- ELIMINATE OLD TERMINALS, READ ONLY PRINTERS & PAPER WASTE



Ordering Information:

TT-VT100DBS 5ESS MCC Terminal w/ "Glass Printer" Feature



includes: (1) 17" Flat Screen Monitor, (1) Keyboard,

(1) MCC Terminal Controller w/ Glass Printer (Capture Scroll & ROP),

(2) # 400701, DB25M Gender Changers & (1) Quick Guide

150 Cooper Rd. (F-15) W. Berlin, NJ 08091


www.tagcords.com

Telephone: (856) 753-8585 Fax: (856) 768-7645

5ESS "Pre-Charge" Tool

T-5ESSPCT





PN # T-5ESSPCT **5ESS** Pre-Charge Tool (control panel pre-charge tool replacement)

PUSH TO CHARGE

Application:

TAG's PN # T-5ESSPCT is used to pre-charge shelf power capacitors of a 5ESS switch. This allows a new fuse to be installed without seeing full in-rush surge current. The indicator light goes out when it is safe to install the fuse.

- 1. INSERT PROBE (ALARM FUSE)
- 2. PRESS TEST BUTTON
- 3. RED & GRN LEDS WILL LIGHT
- 4. 4-6 SEC LEDS WILL GO OUT
- 5. INSTALL MAIN FUSE
- 6. IF RED LED STAYS ON EXCESS LOAD OR SHORT IS PRESENT

Ordering Information:

T-5ESSPCT

5ESS "Pre-Charge" Tool for Capacitor Charging at Main Fuse Bay (control panel pre-charge tool replacement)

VZB ID # 1096 8273

VZ ID # 7501 6258

www.tagcords.com **Telecom Assistance Group**

150 Cooper Rd. (F-15) W. Berlin, NJ 08091

Telephone: (856) 753-8585

New Replacement Dumb Terminals - Transport / DACS Equipment

NEW TERMINAL WORKS ON Titan 5500, CS1, CS1L, DACS II, III, IV, Alcatel 1631 & HDSL

(Titan 5500 shown below)

REMOVE & REPLACE OLD / BROKEN CRTs





SPECIFICATIONS

- VT-100 COMPATIBLE
- RS-232 INPUT(S)
- PRINTER OUTPUT
- LOW POWER

Ordering Information:

TT-VT100S Single Session Dumb Terminal - Transport

includes: (1) 17" Flat Screen Monitor, (1) Keyboard,

(1) Single Session Terminal Controller,

(1) DB25M Gender Changer & (1) Quick Guide

TT-SCA1631 Single Session Dumb Terminal - 1631 DACS 1136 2874

includes: (1) 17" Flat Screen Monitor, (1) Keyboard w/ 1631 labels,

(1) Pre-configured 1631 Single Session Terminal Controller,

(1) DB25M Gender Changer & (1) 1631 Quick Guide

TT-DCT55 **Dual Session Dumb Terminal - Titan 5500** 1131 5065

includes: (1) 17" Flat Screen Monitor, (1) Keyboard,

(1) Pre-configured Titan 5500 Dual Session Terminal Controller,

(2) DB25F Gender Changers & (1) Titan 5500 Quick Guide

150 Cooper Rd. (F-15) W. Berlin, NJ 08091

www.tagcords.com

Telephone: (856) 753-8585

Fax: (856) 768-7645

VZ ID# 1131 9854

DMS Terminal Replacements - Dual Session

Model:

TT-DCAP-DMSKIT



Kit Includes (TT-DCAP-DMSKIT):

- (1) 17" Flat Screen Monitor
- (1) Dumb Terminal Controller
- (1) Keyboard
- (1) Quick Guide
- (2) 400700, (DB25F Gender Changer)



(2) 400725SB2, (DMS Quick Connect Current Loop Adapter Cable w/ DEC Connector)



SPECIFICATIONS

- VT-100 COMPATIBLE
- DUAL RS-232 INPUTS
- PRINTER OUTPUT
- LOW POWER

Printer Port Type:



Parallel *

* If a Serial Port is needed, please order a Parallel to Serial Adapter # TT-PSA, VZ ID # 1118 2239.

Ordering Information:

TT-DCAP-DMSKIT **Dual Craft Access System - DMS (Kit 1)**

includes: (1) 17" Flat Screen Monitor, (1) Keyboard,

(1) Dual Session Dumb Terminal Controller, (1) Quick Guide,



(2) # 400725SB2 (DMS Quick Connect Current Loop Adapter Cable w/ DEC Connector)

TT-DCAP-DMSKIT2 **Dual Craft Access System - DMS (Kit 2)**

includes: (1) 17" Flat Screen Monitor, (1) Keyboard,

(1) Dual Session Dumb Terminal Controller, (1) Quick Guide,



(2) # 400725SB2 (DMS Quick Connect Current Loop Adapter Cable w/ DEC Connector) &

(2) # 400725SBW** (Hardwire Adapter for 400725SB2) **not shown

TT-DCAP **Dual Craft Access System - DMS**

includes: (1) 17" Flat Screen Monitor, (1) Keyboard,

(1) Dual Session Dumb Terminal Controller, (1) Quick Guide &

(2) # 400700 (DB25F Gender Changer)



(IT VZ ID #

KIT VZ ID #

1133 0728

TT-DCA5-PP


Replacement Power Pack for DMS Terminal, 5VDC (not shown) 1136 2015

150 Cooper Rd. (F-15) W. Berlin, NJ 08091

www.tagcords.com

Telephone: (856) 753-8585 Fax: (856) 768-7645

DMS/100/10 Current Loop Adapters & Accessories





Application:

TAG's Current Loop Adapters (PN# 400725SB & 400725SB2) are used to program and troubleshoot a DMS. The Hardwire Adapter (PN # 400725SBW) connects the TX (+/-) and RX (+/-) current loop wires to a 25 Pin female connector. It is used with the 400725SB2 Current Loop Adapter when the DMS 100/10 System doesn't have a DEC connector.



PN # 400725LB
DB25M to DB25F Mini Tracer
VZ ID # 1128 5345



PN # 400709LB
DB9M to DB9F Mini Tracer
VZ ID # 1128 5344

| Ordering Information | on: | VZ ID# |
|----------------------|---|-----------|
| 400725SB | RS-232 to DMS/100/10 Current Loop Adapter | 1105 5513 |
| 400725SB2 | RS-232 to DMS/100/10, DB25M Current Loop Adapter | 1105 6852 |
| 400725SBW | Hardwire Adapter for 400725SB2 | 1118 2236 |
| 400725LB | DB25M to DB25F Mini Tracer | 1128 5345 |
| 400709LB | DB9M to DB9F Mini Tracer | 1128 5344 |
| 400725NL | DB25F to DB25M (Orange) Null Adapter (not shown) | 1128 5343 |
| 400721D-12 | DMS Interface Cord, Dual Bantam to DB25F, (12') (used with 400725SB2) (not shown) | 1105 6851 |
| 400725SBPS | Power Supply for 400725SB/2 (optional - not shown) | 1118 2238 |
| TT-DCA5-PP | Replacement Power Pack for Single/Dual Session Terminals, 5VDC (not shown) | 1136 2015 |

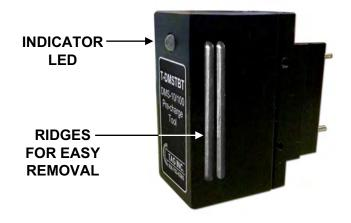
150 Cooper Rd. (F-15) W. Berlin, NJ 08091 www.tagcords.com

Telecom Assistance Group

Telephone: (856) 753-8585

DMS-10/100 Pre-Charge Tool

T-DMSTBT




PN # T-DMSTBT

DMS-10/100 Pre-Charge Tool

VZ ID # 1132 1287





- THE INDICATOR GOES OUT WHEN IT IS SAFE TO INSTALL THE FUSE (APPROX. 10 SEC).
- IF THE INDICATOR STAYS LIT, THERE IS A LOAD OR FAULT ON THE CIRCUIT.

Application:

TAG's # T-DMSTBT is used to pre-charge shelf power capacitors on a DMS-10/100 switch. This allows a new fuse to be installed without seeing full in-rush surge current. The indicator light goes out when it is safe to install the fuse.

Ordering Information:

<u>VZ ID #</u>

T-DMSTBT

DMS-10/100 Pre-Charge Tool

1132 1287

150 Cooper Rd. (F-15) W. Berlin, NJ 08091

www.tagcords.com

Telephone: (856) 753-8585 Fax: (856) 768-7645

Verizon Approved - NEBS Certified - DPP Disk Drive Solutions from TAG

NORTEL DMS-100 SWITCH w/ EXISTING DPP DRIVES (w/ "MOVING PARTS")



Application:

TAG can <u>REPLACE</u> failing / broken Nortel DMS-100/10 switch Distributed Processing Peripheral (DPP) and Billing Media Converter (BMC) Disk Drives. These systems allow for remote polling of Automatic Message Accounting (AMA) data from the Nortel DMS-100/10 switch to central billing collector sites.



NEW REPLACEMENT SOLID STATE SCSI DRIVE MODULE FROM TAG



NEW DPP AMA DISK DRIVES AVAILABLE FROM TAG

| ĺ | TAG MODEL# | Replaces PN / HECI | | | |
|---|------------|--|--------|-----------|------------------|
| | TSD-6M72BA | NT6M72BA / ENPQBB61XX | 140 mb | non turbo | CLEI: 9937433 * |
| | TSD-6M72DA | NT6M72DA | 380 mb | non turbo | CLEI: 9937501 * |
| | TSD-6M72DD | NT6M72DD | 380 mb | turbo | VZ ID# 1132 2154 |
| | TSD-6M72EA | NT6M72EA / ENPQ72EAAA | 760 mb | turbo | CLEI: 9937767 * |
| | | | | | |
| | TSD-6M72GA | NT6M72GA / AMPQADFJAA NT6M72JA / AMPQAECJAA | 1 gb | turbo | CLEI: 9937588 * |
| | TSD-6M72HA | NT6M72HA / AMPQADGJAA NT6M72KA / AMPQAEBJAA | 2 gb | turbo | VZ ID# 1132 5748 |

* Contact Verizon CST / PICS to order CLEIs: 888-225-7427

150 Cooper Rd. (F-15) W. Berlin, NJ 08091 www.tagcords.com

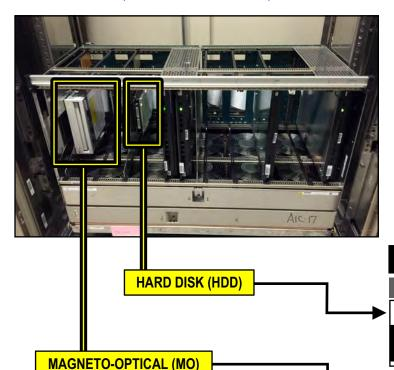
Telecom Assistance Group

Telephone: (856) 753-8585

Fax: (856) 768-7645 2023 Verizon ID\Master\67vz r33.dsf (07/12/23)

Verizon Approved - NEBS Certified - Siemens EWSD Drive Solutions from TAG

SIEMENS EWSD w/ EXISTING DRIVES MAGNETO-OPTICAL (MO) & HARD DISK (HDD) (w/ "MOVING PARTS")



Application:

TAG can **REPLACE** failing / broken Siemens EWSD Magneto-Optical (MO) & Hard Disk (HDD) Drives with **NEW** Solid State Drives.

NEW SOLID STATE DRIVES FROM TAG



Contact Verizon CST / PICS to order: 888-225-7427

| TAG MODEL# | USED IN SIEMENS EWSD HDD MODULE (HECI EQMYAE0DAA) | |
|---------------------------|---|-------|
| TSD-EWSD-01 | Solid State Replacement for: Siemens EWSD | 9.1Gb |
| <u>VZ CLEI</u> 9933201 | Module # S30807-U2594-X300 (HECI EQMYAE0DAA) Hard Disk Drive (HDD) w/ Mounting (S30122-U789-X-2 (ST-39173N)) | |

TAG MODEL # USED IN SIEMENS EWSD MO DRIVE MODULE (HECI EGM8JF0BRA)

| TSDT-EWSD-01 | Solid State Replacement for: Siemens EWSD | 4Gb |
|---------------------------|--|-----|
| VZ CLEI 9937460 | Module # S30807-U2593-X200 (HECI EGM8JF0BRA) Magneto-Optical (MO) Drive w/ Mounting (S30122-U563-X400) Includes: 4Gb Industrial Compact Flash Card (PN # TSD-CF-04*) | |
| | molades. 400 madstrar Compact riasir Card (rivi # 100-01-04) | |

* Additional Compact Flash Cards are Available:

4Gb (# TSD-CF-04, VZ CLEI # 9937459), 8Gb (# TSD-CF-08, VZ ID # 7501 1503) & 16Gb (# TSD-CF-16)

150 Cooper Rd. (F-15) W. Berlin, NJ 08091 www.tagcords.com


Telecom Assistance Group

Telephone: (856) 753-8585

NEBS Certified - DMS-10 (NT4T32BA) Disk Drive Solution from TAG

NORTEL DMS-10 NT4T32BA MODULE
w/ Magneto-Optical (MO) Drive (w/ "MOVING PARTS")

NEW SOLID STATE DRIVE FROM TAG





Application:

TAG can <u>REPLACE</u> the failing / broken Nortel DMS-10 Magneto-Optical (MO) Drive in the NT4T32BA Module with a **NEW** Solid State Drive.

(TAG installs a new Solid State Drive on your NT4T32BA module & returns it to VZ PICS)

Contact Verizon CST / PICS to order: 888-225-7427

TAG MODEL # NT4T32BA I

NT4T32BA MODULE (HECI EMCPKL0BAA)

NT4T32BA-TMO

Solid State Replacement for:

VZ CLEI 9933014 Nortel DMS-10 (HECI EMCPKL0BAA) NT4T32BA (Fujitsu MCF3064 SS) Magneto-Optical (MO) Drive, Includes: 4Gb Industrial Compact Flash Card (PN # TSD-CF-04*)

addo. 400 inddolina dompadi Fidori dara (Fivil 100 di 04)

* Additional Compact Flash Cards are Available:

4Gb (# TSD-CF-04, VZ CLEI # 9937459), 8Gb (# TSD-CF-08, VZ ID # 7501 1503) & 16Gb (# TSD-CF-16)

150 Cooper Rd. (F-15) W. Berlin, NJ 08091 www.tagcords.com

Telecom Assistance Group

Telephone: (856) 753-8585

D4 Channel Check Unit

T-D4CC

Need a CMC 5151 Channel Chek Unit?

TAG has a Replacement Model for this previously discontinued part....

DISCONTINUED
CMC 5151
CHANNEL CHEK UNIT
(YELLOW BOX)



PN # T-D4CC D4 Channel Check Unit



Application:

TAG's PN # T-D4CC replaces defective CMC 5151 Chek Units which are currently discontinued by the manufacturer.

Ordering Information:

T-D4CC D4 Channel Check Unit

<u>VZ ID #</u> 1136 9551

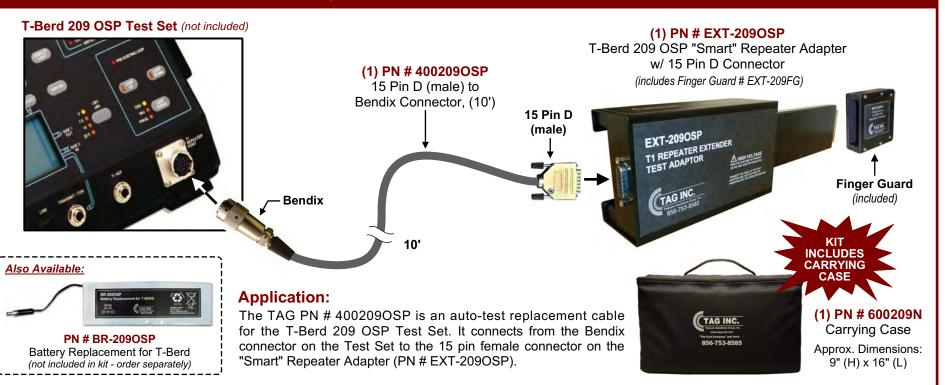
150 Cooper Rd. (F-15) W. Berlin, NJ 08091

www.tagcords.com

Telephone: (856) 753-8585 Fax: (856) 768-7645

T-Berd* 209 OSP Auto Test T1 Repeater Test Kit

KIT-209OSP



| Ordering Information: KIT-209OSP T-Berd 209 OSP Auto Test T1 Repeater Test Kit includes: (1) EXT-209OSP, T-Berd 209 OSP "Smart" Repeater Adapter w/ 15 Pin D Connector (includes Finger Guard # EXT-209FG) (1) 400209OSP, 15 Pin D (male) to Bendix Connector, (10') & (1) 600209N - carrying case | | <u>VZ ID #</u> 7501 0593 |
|--|--|--|
| 400209OSP BR-209OSP BR-107A BR-107A-PP | 15 Pin D (male) to Bendix Connector, (10') Battery Replacement for T-Berd 209 (order separately) Battery Replacement for T-Berd 107A (not shown) Replacement Power Pack for T-Berd 107A (not shown) | 1136 2878 1131 4467 1131 2902 1131 9916 |

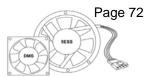
150 Cooper Rd. (F-15) W. Berlin, NJ 08091 www.tagcords.com

Telecom Assistance Group

Telephone: (856) 753-8585



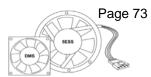
NEW Central Office & OSP Direct Replacement Fans Available for Verizon



| www.tagcor | ds.com | Available for verizon | |
|-----------------|-----------------------------|---|--|
| Part # | Description | | VZ ID# |
| | | 5ESS FANS | |
| TF-5ESS-01P | KS22501L3 Equiv. | 5ESS, 48V Fan w/ 3 Leads & AMP Connector (w/ power prongs) | 11319502 |
| TF-5ESS-01F | KS22501L3 Equiv. | 5ESS, 48V Fan w/ 3 Leads & Faston Connector (w/ power prongs) | 11295311 (VZ) 10914157 (VZB) |
| TF-5ESS-02P | KS23912L1A Equiv. | 5ESS , 48V Fan w/ 5 Leads & AMP Connector (w/ Internal Thermal Speed Control Sensor) | 11294862 |
| TF-5ESS-02F | KS23912L1A Equiv. | 5ESS , 48V Fan w/ 5 Leads & Faston Connectors (w/ Internal Thermal Speed Control Sensor) | 11294863 |
| TF-5ESS-03P | KS23912L2 Equiv. | 5ESS, 48V Fan w/ 4 Leads & AMP Connector | 11295310 (VZ) 10959990 (VZB) |
| TF-5ESS-04P | KS22501L3A Equiv. | 5ESS, 48V Fan w/ 5 Leads & AMP Connector | 11294861 |
| TF-5ESS-04F | KS22501L3A Equiv. | 5ESS, 48V Fan w/ 5 Leads & Faston Connectors | 11294860 |
| TF-5ESS-10P | KS23398L2 Equiv. | 5ESS, 48V ISLU (Square Fan) w/ 5 Leads & AMP Connector | 11328317 |
| | | ADTRAN FANS | |
| TF-TA3000-01 | Adtran TA3000, 4 | 8V Fan w/ 3 Wire Plug (109P0848H401) (for HECI: M3PQ0AV, 1181006L1) | |
| TF-TA5K-01 | Adtran TA5000, 4 | 8V Fan w/ 4 Wire Plug | |
| TF-TA5K-02 | Adtran TA5000, 4 | 8V Fan w/ 3 Wire Plug | |
| | | ALCATEL FANS | • |
| TF-AL1000-01 | Alcatel 1000/7300 | , 48V Fan w/ 3W Plug & Tach (use in 3EC 15478 & 3EC 37933 (XXXX)) | 11292238 |
| TF-AL7300-02 | Alcatel 7300, 48V | Fan w/ 3 Wire Plug, Sensor & Tach (use in 3EC 16697 (XXXX) tray) | 11292237 |
| TF-DSCECS1-01 | DSC / Alcatel ECS | 61, 48V Fan w/ 3 Wire Plug | |
| TF-ALC1603-01 | Alcatel 1603, 48V | Fan w/ 3 Wire Plug (use in Low-Volume Fan Tray # 625052-000-0XX) | |
| TF-ALC1631-01 | Alcatel 1631, 48V | Fan (Square) w/ Power Prongs (use in Assembly # 695-3363-302) | |
| TF-ALC1631-02 | Alcatel 1631, 48V | Fan (Round) w/ Power Prongs & Tach Lead (use in #3AL45446AA) | 75013926 |
| TF-ALC1631-03 | Alcatel 1631 APS | , 48V Fan (Square) w/ Pwr Prongs & Tach Lead (use in #695-8489-001) | |
| TF-ALC1680-01 | Alcatel 1680 OGX | , 48V Fan (Round) w/ Pwr Prongs & Tach Lead (use in #3EM04820AA) | |
| | | BIGBAND / ADC FANS | |
| TF-BIGBND-01 | BigBand, 12V Far | n w/ 3 Wire Open End & Speed Control | 11321832 |
| TF-BIGBND-03SR | BigBand Shelf / D | oor Repair (TAG repair service includes: (3) New Fans) | 11321831 |
| TF-BIGBPS-01 | 12V Fan (40mm) v | | |
| | | CIENA FANS | |
| TF-CN3916-KIT | 12V (40 x 40 x 10 r | mm) Fan Kit for Ciena 3916 (includes (2) 3 Wire, 4 Pin fans) | |
| TF-CN3916 | | (40 x 40 x 10mm) Fan for Ciena 3916 w/ 3 Wire, 4 Pin Plug | |
| TF-CN1600-01 | _ | II, 48V Fan (fan only, mtg bracket is not included) | 11329652 |
| TF-DN7100-01 | Ciena DN7100, 12 | V Fan w/ 3 Wire Plug (TA225DC Equiv.) | |
| TF-DN7100-02 | | V Fan w/ 3 Wire Plug (TA300DC Equiv.) | |
| | С | ISCO 15454 / CALIX E7 / KENTROX FANS | |
| TF-C15454-01 | | , 48V Fan w/ 3 Wire Right Angle Conn. (use in HECI: WMMYAFEGAA) | |
| TF-CLXE7-01 | | Fan Unit, 12V (40mm x 20mm) Fan for w/ 4 Wire Plug | |
| TF-AI-180 | Kentrox AlSwitch | Series 180, 48V Cooling Fan w/ 3 Wire Right Angle Connector | |
| | | DSC DEX600E FANS | |
| TF-DEXLAP-01 | DEX600E MSP Ba | y, 48V Fan (LAP Fan) <i>(155-2936-055 Equiv. LAP)</i> | 11373904 (VZ) 10732506 (VZB) |
| TF-DEXDSI-01 | DEX600E DSI Bay | y, 48V Fan (500-0000-294 Equiv. DSI (FAIC) type cards) | 11367096 (VZ) 10732518 (VZB) |
| TF-DEXDTI-01 | DEX600E DTI Bay | , 48V Fan (400-0063-900 Equiv. DTI (AMM) type cards) | 75013389 (VZ) 10732505 (VZB) |
| TF-DEXCS3-01 | DEX600E CS3, 48 | V Fan | |
| | | GTD-5 FANS | |
| TF-GTD5-01 | GTD-5 , 48V Fan w | / 5 Wire Plug | 11353519 |
| TF-GTD5AG-01 | GTD-5 AG Comm | unications Unit, 48V Fan (60x25mm) w/ 3 Wire Plug | |
| | DAT | AKIT / GALAXY RECTIFIER / FUJITSU FANS | |
| TF-DATAKIT-01 | 24V Fan for Datak | it System w/ 3 Wire, 4 Pin Connector | |
| TF-GLX595LTB-01 | 48V Fan for Galax | | |
| TF-FLM150-01 | 48V (80mm) Fan fo | | |
| TF-FW4500-01 | , , | wave 4500 Fan Unit w/ 4 Wire Plug (FC9580FAN1, SNPQCUG5AB) | |
| | | | |



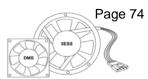
NEW Central Office & OSP Direct Replacement Fans Available for Verizon



| www.tagcor | ds.com Available for Verizon | |
|-------------------|--|--|
| Part # | Description | VZ ID# |
| | LORAIN / MARCONI RECTIFIER FANS | |
| TFT-MRECT | New Fan Tray Assembly for Vortex Rectifier (Lorain/Marconi 104545) (V200D50) | |
| TF-MREC-01 | Vortex Rectifier (Lorain / Marconi) (V200D50), 24V Fan w/ 3 Wire Open End | |
| TF-MREC-02 | Vortex Rectifier (Lorain/Marconi), 24V Fan & 3 Wire Plug (use in V200E50) | |
| TF-RHM400-01 | RHM-400/800 Rectifier Unit (Lorain/Marconi), 220VAC Fan | |
| TF-LRA50B50-01 | Lorain Rectifier (A50B50), 48V Fan w/ 2 Wire Plug | |
| TF-LRV50B50-01 | Lorain Rectifier (V50B50), 24V Fan w/ 3 Wire Plug | |
| | LUCENT FANS (CBX500, DDM-2000, METROPOLIS, FT-2000, DACS III / IV) | |
| TF-DDM201 | Lucent DDM-2000, 24V Fan (fan only, mtg not included) | 11288829 |
| TF-DDM201-KIT1 | Lucent DDM-2000, 24V Fan Kit w/ Mounting Plate | 11288830 |
| TF-DDM202 | Lucent DDM-2000, 48V Fan (use in Comcode: 408741205) (fan only) | 11329288 |
| TF-CBX500-01 | Lucent CBX500 OCD, 12V Cooling Fan w/ 3 Wire Pins | 11292236 |
| TF-FT201 | Lucent Fiber Terminal 2000 (FT-2000), 48V Fan | 11322844 |
| TF-DMXMET-01 | Lucent Metropolis DMX, 48V Fan (use in Comcode: 408769172) | 11353516 |
| TF-DMXMET-02 | Lucent Metropolis DMX Access Multiplexer, 48V Fan w/ 4 Wire Black Plug | |
| TF-DACS3/4-01 | Lucent DACS III / IV, 48V Fan w/ 4 Wire Plug (KS23913L1 Equiv.) | 11323268 |
| TF-DACS3/4-02 | Lucent DACS III / IV, 48V Fan w/ 5 Wire Plug (KS23913L1 Eqiiv.) | |
| TF-DACSK1-01 | Alcatel-Lucent DACS K01, 48V Fan w/ 3 Wire Open End (includes (3) butt splices) | 75016131 |
| | NEC FANS | |
| TF-NEC-01 | NEC , 48V Fan (fan only) (FD-31201A / FD-32401A) | 11315421 |
| TF-NEC01-KIT1 | NEC, 48V Fan Kit w/ Mtg. Plate & Grill (FD-31201A / FD-32401A) | 11315422 |
| TF-NEC-02 | NEC, 48V Fan (fan only) (ITS-2400) | 11315423 |
| TF-NEC02-KIT1 | NEC, 48V Fan Kit w/ Mtg. Plate & Grill (ITS-2400) | 11315424 |
| TF-NEC-03 | NEC, 48V Fan (fan only) (ITS-2400V FL) | 11315425 |
| | NORTEL FANS (DMS, Carrier VolP, DPCC SuperNode "Squirrel Cage" Blowers) | |
| TE D14004 | | 11279688 (VZ) |
| TF-DMS01 | DMS-100, 48V Fan w/ Power Prongs (use in NT3X90AC / NTBX63AA fan trays) | 10914182 (VZB) |
| TF-DMS02 | DMS-1U, 48V Fan w/ Power Prongs (unthreaded) (use in NT3X90AC / NTBX63AA fan trays) | 11287009 |
| TLMP-DMFA-10 | DMS Fan Alarm Repl. Lamp ("Fan Fail" / "Frame Fail") (QTY of 10) | 11353520 (VZ) |
| TLMP-DMFA-25 | DMS Fan Alarm Repl. Lamp ("Fan Fail" / "Frame Fail") (QTY of 25) | 10956543 (VZB) 11353521 |
| TLMP-DMSA-10 | DMS Aisle Alarm Repl. Lamp (QTY of 10) | 11353521 |
| TEIVII -DIVIGA-10 | | 11333323 |
| TFT-3X9013T | TAG Universal DMS-100 3X9013 Fan Tray (NEW TRAY is pre-assembled w/ (5) NEW fans, Alarm Board, Wiring Harness w/ | 75013628 (VZ) |
| ***NEW TRAY*** | Connector & Universal Mounting Holes for NT3X90AA, NT3X90AB, NT3X90AC & | 10959500 (VZB) |
| | NT3X90AF cooling units) - No 24VAC Inverters - No Paddle Sensors | 1000000 (125) |
| | DMS NTBX63AA Fan Unit Paddleless Upgrade Kit (ISDN LCME LCEI Bay) | |
| TFR-BX63AA-K01 | (Includes: (5) TF-DMS03, 48V Fans, (1) TFC-BX63AA-01, Fan Alarm Control Board w/ Mounting Bracket, | 75016125 (VZ) |
| | (1) TFCS-DMSBX63, Wiring Harness & (1) Installation Guide) | 10968113 (VZB) |
| TF-DMS03 | DMS-100, 48V Fan w/ TTL Tach & 3 Wire Plug (use in NT3X90AF fan trays) | 11292450 |
| TFC-3X90AF-01 | DMS-100, Fan Alarm Board for the NT3X90AF Cooling Fan Unit | |
| TF-DMS04AC | DMS-100, 24VAC Fan w/ Power Prongs (use in NT3X90AA / NT3X90AB fan trays) | 11289907 |
| TF-RX50FF-01 | DMS SDM, 12V Fan w/ 3 Wire Plug & Speed Control (use in Nortel shelf # NTRX50FF) | 75013418 |
| TF-DMS-NTRX91 | DMS-100, 48V Fan w/ 3 Wire Plug (use in NTRX91AA / NT0X91AA fan units) | 11330237 (VZ) 10962012 (VZB) |
| TF-DMS10-01 | DMS-10, 48V Fan w/ Power Prongs | 11323144 |
| TF-DMS-FOS | Nortel IW SPM-IP, 48V Fan for NTLX56AA Fan Assemblies (fan only) | 75013417 (VZ) 10863884 (VZB) |
| TF-MG9K-01 | Nortel / GENBAND Media Gateway 9000, 48V Fan w/ 3 Wire Plug | 11351548 (VZ) 10961989 (VZB) |
| TF-DMSLGN6-01 | DMS-500/250 DPCC (225mm) Impeller Fan for XA-Core Blower Drawer w/ 4 Wire Plug (fan only, use in existing tray # NTLX10AA, drawer # NTLX11AA) | 75013252 |
| TF-DMSMCL-02 | DMS-100 Dual-Scroll Blower Unit w/ (1) 4 pin plug & (1) 3 pin plug (w/ adapter cable) (used in | 75013440 (VZ) |
| | NT9X950 "w/ hanging blowers" (replaces # A0383325 & A0381714)) (DPCC / LIM / ENET bays) | 10862338 (VZB) |
| TFC-DMSAPW-3 | Alarm Board Replacement for DMS LIM / ENET Blower | |
| TF-DMSLGN5A | DMS-100 DPCC XA-Core SuperNode Blower "Squirrel Cage" Replacement w/ 4 Wire Square Plug Adapter Cable (# TFCS-DMSLGN5F2S) (use in NT9X01BC DPCC w/ Power Distribution Alarm Board (replaces A0345301)) | 75015910 (VZ) 10914169 (VZB) |
| l . | | |



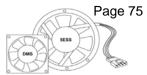
NEW Central Office & OSP Direct Replacement Fans Available for Verizon



| www.tagco | . 40.00 | |
|---------------|---|----------|
| Part # | Description | VZ ID # |
| | SIEMENS EWSD FANS | |
| TF-EWSD-01 | Siemens EWSD, Square 48V Fan w/ Power Prongs (fan only, use with existing guard grill) | 11329119 |
| TF-EWSD-02 | Siemens EWSD, Round 48V Fan w/ Power Prongs (fan only, use with existing guard grill) | 75013241 |
| | STROMBERG CARLSON DCO FANS | |
| TF-DCOCMF-01 | 48V Fan for Stromberg Carlson DCO CMF Bay w/ 3 Leads & Fastons | |
| TF-DCODCF-01 | 48V Fan for Stromberg Carlson DCO DCF Bay w/ 3 Leads & Spade Lugs | |
| TF-DCONHD-01 | 48V Fan for Stromberg Carlson DCO Non-HD CMF Bay w/ 2 Wire Open End | |
| TF-DCOMEF-01 | 48V Fan for Stromberg Carlson DCO MEF Bay (80mm x 45mm) w/ 3 Wire Plug | |
| TF-DCO-02 | 48V Fan for Stromberg Carlson DCO CMF / DTF Bay w/ 3 Leads & Fastons | |
| | TELCO SYSTEMS FANS (EDGELINK 100) | |
| TF-EL100 | Edgelink 100, Fan (40mm) | 11294163 |
| TF-EL100DET | Edgelink 100, Detector PC Board (Equiv. to CCA591G1) | 11294165 |
| TF-EL100-KIT2 | Edgelink 100, Fan Kit (40mm) | 11294164 |
| TF-EL100-02 | Edgelink 100, Fan (35mm) | |
| TF-EL330-01 | Edgelink AXX330G1, Fan (80mm) w/ 3 Wire Plug | |
| | WAVESTAR / WIDEBAND 3190 / STP RING NODE FANS | |
| TF-WSTR-01 | WaveStar TDM 10G, 48V Fan w/ 3 Wire Plug | 57019631 |
| TF-WB3190 | Wideband 3190, 48V Fan w/ 3 Wire Plug | 11314379 |
| TF-STPRN-01 | STP Ring Node Frame / Cabinet, 48V Fan w/ 5 Wire Plug (use in HECI E5DYAAC) | |
| | OSP CABINET / TRAY FANS & ALARM CONTROL UNITS | |
| TF-NTOPAC | 48V Fan for Nortel Opac / OPM Cabinet w/ Round Weatherproof Connector | 11323852 |
| TF-NTOPAC-3 | 48V Fan for Nortel Opac / OPM Cabinet w/ 3 Wire Open End | 11323853 |
| F-NTOPAC-02 | 48V Fan for Nortel Opac / OPM Cabinet w/ Sealed 3 Pin Plug | 11323854 |
| TF-NTOPAC-04 | 48V Fan for Nortel Opac / OPM Cabinet w/ Sealed 3 Pin Plug | |
| TF-NTOPAC-05F | 48V Fan for Nortel Opac Access Node Tray / 800A Cabinet (square fan) w/ Power Prongs & Unterminated FPS Lead (use in Tray # NT4K0610) | 11363304 |
| TF-NTOPAC-05 | 48V Fan for Nortel Opac Access Node Tray / 800A Cabinet (square fan) w/ 3 Wire (w/ Blue FPS Lead) & 3 Pin Plug (use in Tray # NT4K0610) | 11371477 |
| TF-NTANCFT-01 | 48V Fan for Nortel Access Node/Charles Fan Tray (92-FAN840-X) w/ 3 Wire Plug | |
| TF-DMS06 | 48V Fan for Booster Fan Unit (BFU) found in DMS-100 OPM Cabinets w/ Power Prongs, Unterminated Tach Lead & (1) Butt Splice (also used in DMS-1 URBAN EMC RT BAY (fan unit NT4A44AA)) | 11329386 |
| TFR-8X06ABT | TAG Refurbishing - Paddleless Alarm Conversion Upgrade for NT8X06AB Fan Trays found in DMS OPM Cabinets (Includes (1) Recycled NT8X06AB Fan Tray upgraded w/ (4) 48VDC DMS OPM Fans & (1) Alarm Control Board (no paddles needed)(includes mounting bracket)) | 75008058 |
| TF-SLC201-02 | 48V Heat Exchanger for 80 Type Cabinet w/ Screw on Connector (KS23912L4 Equiv.) | |
| TFC-114A-01 | 114A Fan Control Unit for 80 Type Cabinet HX (equiv. to 106894934) | |
| TFC-LU4-01 | Alarm Control Board for Lucent 4A/4B, 4G/SLC2000 Trays & 114A Control Units | |
| TF-SLCBC-01 | 48V Battery Cooling fan for 80 Type Cabinet w/ 3 Wire Plug | |
| TFC-116A-01 | Alarm Control Board for Lucent 116A Battery Fan Unit (customer supplied bracket) | |
| TF-SLC201 | 48V Fan for SLC 2000 - Lucent 4A/4B Tray w/ 5 Wire Plug (KS23912L6 Equiv.) | 11321261 |
| TF-SLCAPW-01 | (1) 48V Fan for SLC 2000 Cabinet Reltec/Mclean APW Tray w/ 3 Wire Open End | |
| TF-SLCAPW-04 | (4) 48V Fans for SLC 2000 Cabinet Reltec/Mclean APW Tray w/ 3 Wire Open End | |
| TFC-SLCAPW-4 | Alarm Control Board for Reltec/Mclean APW Fan Tray | |
| TF-LU2A | 48V Fan for Lucent 2A Fan Tray w/ 3 Leads & Fastons (KS22501L5 Equiv.) | 11327079 |
| TF-LU2B | 48V Fan for Lucent 2B Fan Tray w/ 3 Wire Plug (KS22501L5A Equiv.) | 11323437 |
| TF-SLC5-01 | 48V Fan for SLC5 Cabinet Lucent 2B Fan Tray w/ 3 Wire Plug (KS22501L5A Equiv.) | 11321557 |
| TFC-LU2BC-01 | Alarm Control Board for Lucent 2B & 2C Fan Trays (customer supplied tray) | 11378148 |
| TF-LU2C | 48V Fan for Lucent 2C Fan Tray w/ 3 Wire Plug (KS22501L5A Equiv.) | 11327078 |
| TF-ALC7342-01 | 48V Fan for Nokia 7342 Rolt Fan Tray w/ 4 Wire Plug | |
| TF-ALC1218-01 | 24V Fan for Alcatel 1218 Cabinet Tray w/ 2 Wire, 3 Pin Connector | |
| | | |



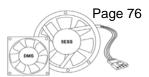
NEW Central Office & OSP Direct Replacement Fans Available for Verizon



| www.tagcord | ds.com Available for Verizon | |
|----------------|---|----------|
| Part # | Description | VZ ID# |
| OSP | CABINET / TRAY FANS & ALARM CONTROL UNITS - continued from previous page | ; |
| TF-FUJ6200-01 | 48V Heat Exchanger for Fujitsu 6200 Cabinet w/ 5 Wire Plug | |
| TF-FUJ6200-02 | 48V Fan for Lorain/Marconi M.P.S. Shelf in Fujitsu 6200 Cabinets w/ Power Prongs | |
| F-FUJ6200-03 | 48V Fan for Fujitsu 6200 Cabinet Tray w/ 3 Wire Open End & Power Prongs | |
| F-SPB-AC01 | 120VAC Fan for Seiscor / Pulsecom "B" Cabinet w/ Power Prongs | |
| F-SPD-AC01 | 110VAC Fan for Seiscor / Pulsecom "D" Cabinet w/ Power Prongs & Guard Grill | 75004792 |
| F-DCORLS-01 | 48V Fan for Stromberg Carlson DCO RLS Cbnt Tray w/ 3 Fastons & Pwr Prongs | |
| F-UMC1000-01 | 48V Fan (120mm) for Tellabs UMC1000 Tray w/ 3 Wire Plug (use in AFC Tray w/ 6 fans) | |
| F-UMC1000-02 | 48V Fan (80mm) for Tellabs UMC1000 Tray w/ 3 Wire Plug (use in AFC Tray w/ 10 fans) | |
| F-UMC1000-03 | 48V Fan (120mm) for Tellabs UMC1000 Tray w/ 4 Wire Plug (use in AFC Tray w/ 8 fans) | |
| F-UMC672-01 | 48V Fan for UMC672 Cabinet w/ 2 Wire Plug (fan only, use with existing metal housing) | 75013705 |
| F-ES660-01 | 24V (60x25mm) Fan for Lucent ES660 Rectifier Unit w/ 2 Wire Plug | |
| F-RECARGUS-01 | 12V (80mm) Fan for Argus Rectifier w/ 2 Wire Plug | |
| F-RECARGUS-02 | 24V (80mm) Fan for Argus Rectifier w/ 2 Wire Right Angle Plug | 75013251 |
| F-RECARGUS-03 | 24V (80mm) Fan for Argus Rectifier w/ 2 Wire Right Angle Plug & Threaded Inserts | |
| F-RECARGUS-04 | 12V (120mm) Fan for Argus Rectifier w/ 2 Wire Open End | |
| FT-SLC96-AC01 | 110VAC Fan w/ Bracket Assembly for SLC96 (36 Type) Cabinet | 11352281 |
| 1 1-3LC90-AC01 | (Equiv. to Fan Assembly KS22099L5 found in 36 Type Cabinets) | 11332201 |
| FT-SLC96-AC01L | 110VAC (Low Temp) Fan w/ Bkt Assembly for SLC96 (36 Type) Cabinet (KS22099L5) | |
| F-SLC96-AC02 | 110VAC Fan for SLC96 (36 Type) Cabinet (fan only) (includes power wire, (3) butt splices & mounting hardware) (use in KS22099L5) | 11352280 |
| F-NP0402-01 | 48V Heat Exchanger for Noren Cooling Unit - Internal (6.71K) w/ 3 Wire Open End | |
| F-NP0414-02 | 48V Heat Exchanger for Noren Cooling Unit - External (8.45K) w/ 3 Wire Open End | |
| F-LS2000-01 | 48V Fan for Litespan 2000 PDFA w/ 3 Wire Plug (use in Fan Tray # 500-1126-723) | 11326255 |
| FC-PDFA-X2 | Alarm Control Board for Litespan 2000 PDFA Trays (use in Fan Tray # 500-1126-723) | 75008219 |
| F-LS2000-02 | 48V Fan for Litespan 2000 High Velocity PDFA w/ 3 Wire Connector | 11327455 |
| FC-PDFA-01 | Alarm Control Board for Litespan 2000 HV PDFA Trays (use in # 509-0000-086/163) | 75008240 |
| F-LS2000-03 | 48V Heat Exchanger for Litespan 2000 Cabinet Heat Stack w/ Unterminated Leads | 11329780 |
| F-LS2KSB-01 | 48V Heat Exchanger for Litespan 2000 Cabinet Heat Stack w/ Power Prongs | 75010344 |
| F-LS2000-44 | Litespan 2000 OSP DFA Fan Kit (includes: (4) 48V Fans w/ Guard Grills & (1) Wiring Harness w/ 12 Wire Plug) | 11361758 |
| F-LS2000-04 | (1) 48V Fan for Litespan 2000 DFA w/ 3 Wire Open End (use in tray # 500-1100-XXX) | 11361757 |
| FC-DFA-01 | Alarm Control Board for Litespan 2000 DFA Fan Trays (use in tray # 500-1100-XXX) | 75013160 |
| F-LPCM-01 | 24V Fan (80mm) for Lorain Power Conversion Module (V15F50/P) w/ 3 Wire (M) Plug (fan only) | |
| F-LPM-01 | 48V Fan for Lorain Power Module w/ Power Prongs (fan only - use in existing Lorain 427215900 Power Modules) | 75010203 |
| F-MESACL-01 | 48V Fan for Marconi Current Limiter w/ 3 Wire Plug | |
| F-LRA25B50-01 | 24V Fan for A25B50 Rectifier Unit (Lorain / Marconi) w/ 3 Wire Plug | |
| F-ACABTZ-01A | 48V Heat Exchanger (Tarzan) for Litespan 2000 (LSC-2030) Cabinet w/ 3 Leads & 2 Connectors (includes Adapter Cable) | 11363111 |
| F-ACABLHX-01 | 48V Heat Exchanger for Litespan 2000 (LSC-2030) Cabinet (Lower) w/ 3 Leads & 2 Connectors | |
| F-MCABTZ-01 | 48V Heat Exchanger (Tarzan) for Marconi Mesa "Top" HX Cabinet w/ 3 Wire Plug | 75002447 |
| F-MESA6-01 | 48V Heat Exchanger for Marconi Mesa "Bottom" HX Cabinet w/ 3 Wire Plug | 75002448 |
| F-MARCTOP-01 | 48V Fan for Marconi Cabinet (Top/Inside) w/ Power Prongs | |
| FC-FA400-01 | Alarm Control Board Replacement for Marconi Mesa Master Tray | |
| F-FA400-01 | 48V Fan w/ 3 Wire Plug for Marconi Mesa Cabinet Master Fan Tray | |
| F-FA400-02 | 48V Fan w/ 3 Wire Plug for Marconi Mesa Cabinet Slave Fan Tray | |
| FC-MARC6-01 | 6 Position Environmental Control Unit (ECU) for Marconi Cabinet (supports 6 HX fans) | 11369996 |
| F-AI-SCT-01 | 48V (80mm) Fan for AISCOUT w/ 3 Wire Right Angle Plug | |
| F-CN5150HX-01 | 48V HX for Telamon/Ciena 5150 EMUX Cabinet Door w/ 4 Wires & Seated Connector | |
| F-DISCSCPU-01 | 48V Cooling Fan for DISC*S CPU w/ 2 Wire Open End (fan only, use with existing bracket) | |
| . 2.00001 0 01 | 1.01 Cooming and on the Estate Open Lind (landing), use with existing brackety | L |



NEW Central Office & OSP Direct Replacement Fans Available for Verizon



| www.tagcord | ds.com Available for Verizon | |
|-------------------|---|-----------|
| Part # | Description | VZ ID # |
| OSP | CABINET / TRAY FANS & ALARM CONTROL UNITS - continued from previous page | |
| TFC-WORX-FAM1 | PowerWorx Front Access Fuse Panel (Equiv. to ADC # TFA-FAM) | |
| TF-MESA384-01 | 48V (External) HX for Mesa DSLAM 384 Cbnt w/ 4 Wire (Round) (F) Wthrproof Plug | |
| TF-MESA384-02 | 48V (Internal) HX for Mesa DSLAM 384 Cbnt w/ 4 Wire (Square) Female Plug | |
| TFC-MESA-04 | 4 Port Environmental Control Unit (ECU) (used in Mesa 2 - DSLAM 192 & 384) | |
| TFC-MESA-02 | 2 Port Environmental Control Unit (ECU) (used in Mesa 2 - DSLAM 192 Type Cabinets) | |
| TFC-MESA246-01 | 6 Fan Environmental Control Unit (ECU) for Remote Cabinet Sites | 75016103 |
| TFCS-MESA246-08 | Extension Cable for Mesa Fan Controllers found in Mesa, 52, 192 & 384 type cabinets | 75016102 |
| TF-MC133-02 | (133mm) Heat Exchanger for Mesa 768 Cabinet w/ 3 Pin Plug | |
| TF-MC133-05 | (133mm) Heat Exchanger for Mesa Sport Cabinet w/ 3 Pin Bulkhead Plug | |
| TF-CSHX133-01 | (133mm) HX for Cell Site Mesa Sport Cabinet w/ 4 Pin Male Weatherproof Plug | |
| TF-MC133-01 | (133mm) Heat Exch. for Purcell FlexAir 741 Cabinet (Door) w/ 4 Leads & Fastons | |
| TF-MC175-04 | (175mm) Heat Exchanger for Purcell A009 Cabinet w/ Weatherproof Connector | |
| TF-MC175-02 | (175mm) Heat Exchanger for Mesa 4 NXT Cbnt (use in existing Siemens ICN 087-23500-10) | |
| TF-MC175-03 | (175mm) Heat Exchanger for OSP Cabinet w/ 3 Pin Plug | 11353804 |
| TF-MC175-01 | (175mm) HX for Siemens 914EX Metro MXU Cabinet w/ 2 Wire Open End (fan only) | 11369972 |
| TF-914EHX-01 | 48V Heat Exchanger for Siemens 914E RT Cabinet w/ Power Prongs | |
| TF-914EXMET-01 | 48V Fan for Siemens 914EX Metro MXU Fan Tray w/ Power Prongs | 11369971 |
| TF-OPTI-01 | 12V Fan for Adtran Opti 6100 Trays w/ 3 Wire Plug (use in EFANM Fan Tray # 1184508L2) | 11000011 |
| TF-TA5KHX-02 | 48V "Low Profile" Heat Exchanger for Adtran TA5000 Cabinet Door w/ 4 Wire Plug | |
| 11 - 1 AON 1 X-02 | (175mm) "Low Profile" Heat Exchanger for Calix ODC Cabinet Door | |
| TF-HX175LP-01 | w/ Grommet, 4 Leads & Faston Connectors | |
| TF-HX220LP-01 | (220mm) "Low Profile" HX for Calix ODC 1000 Cabinet w/ 4 Leads & Fastons | |
| TF-OPM640HX | (175mm) "Low Profile" Impeller for OPM 640 Cbnt (Retro Fit Roof) w/ 3 Wire, 4 Pin Plug | |
| TF-AFCHX-01 | (175mm) "Low Profile" HX. for AFC Fan Unit found in OPM Cbnts w/ 2 Wire, 4 Pin | |
| TF-CATNHX-01 | (175mm) "Low Profile" 48V HX for Catena Cabinet w/ (1) 2W & (1) 3W, 4 Pin Plug | 11369997 |
| TF-MC179-01A | Heat Exchanger for Cell Site Mesa Bridge Cabinet (Upper - Internal) w/ 4 Wire Female Weatherproof Plug | 75008057 |
| TF-MC179-01 | Heat Exchanger for Cell Site Mesa Bridge Cabinet (Lower - Door) w/ 4 Wire Female Weatherproof Plug | 11365933 |
| TF-AFC672-01 | 48V Fan for AFC Cabinet Heat Stack w/ Power Prongs | 75008791 |
| TF-CQ250-01 | (250mm) HX for Ice Qube Cabinet w/ 4 Wire Open End | . 3003101 |
| TF-CLXODC-01F | 48V Heat Exchanger for Calix ODC Stack w/ 2 Wires & Fastons | |
| TFC-CALIX2KHX | Alarm Control Board for Calix ODC-2000 Cabinet HX Controller (alarm board only) | |
| TF-CLX225-01 | (225mm) HX Impeller Fan (Upper) for Calix ODC Cbnt w/ 4 Wire Female Plug (14") | |
| TF-CLX225-01 | (225mm) HX Impeller Fan (Upper) for Calix ODC Cbnt w/ 4 Wire Female Plug (30") | |
| TF-CLX225-03 | (225mm) HX Impeller Fan (Lower) for Calix ODC Cbnt w/ 4 Wire Male Plug (30") | |
| TF-CLX225-03 | (133mm) HX Impeller Fan (Lower) for Calix ODC Cont w/ 4 Wire Male Plug (30) | |
| | | 75000245 |
| TF-MCCHY ACOR | 110VAC HX Blower for Reltec / McLean Cbnt w/ Pwr Plug & Adapter Plate (fan only) | 75009345 |
| TF-MCCHX-AC0R | 110VAC (Right) HX Blower for Reltec/McLean Cbnt w/ Power Plug & Plate (fan only) | |
| TF-TX33HX-01 | (175mm) HX for Mclean ClimaGuard Cabinet Cooler w/ 4 Wire Weatherproof Conn. | |
| TF-TX38HX-01 | (225mm) HX for Mclean ClimaGuard Cabinet Cooler w/ 4 Wire Weatherproof Conn. | 44000000 |
| TF-MC225-01A | (225mm) Heat Exchanger for Cell Site Emerson Mesa XL Cabinet Door | 11329002 |
| TFC-MESA-01 | 2 Port Mesa Cabinet ECU (used in Cell Sites: XL, SOLE, Span XL, Bridge, Edge & Sport) | |
| TF-MC225-01 | (225mm) Heat Exchanger for Mesa Cabinet (Top) w/ Round Weatherproof Plug | 11327076 |
| TF-MC225-02 | (225mm) Heat Exchanger for Mesa Cabinet (Bottom) w/ 4 Wire Plug | 11327077 |
| TF-MC225-02-KIT | (225mm) Heat Exch. KIT for Mesa Cabinet (Bottom) w/ 4 Wire Plug & Mtg Bracket | 11328045 |

Don't see the fan you are looking for? Send us a sample & we will find a match! PLEASE CALL: 856-753-8585 or EMAIL: custsvcs@tagcords.com

TAG DMS-100 3X9013 Universal Fan Tray

TFT-3X9013T

Universal 48VDC Fan Tray

- No 24VAC Inverters

(24VAC inverters cause heat concerns & major equipment failures)

- No Mechanical Sensors

(sensor paddles are known to bend & break)

INSTALLATION VIDEOS:



NT3X90AA/AB




NT3X90AC



NT3X90AF

UNIVERSAL MOUNTING HOLES



- Connectorized Universal metal tray with Fan Alarm Board (no sensor paddles)



Adapter cables* are supplied for NT3X90AA/AB & NT3X90AF Cooling Units
 *(adapter cables are not used with NT3X90AC)

Ordering Information:

TFT-3X9013T

TAG Universal DMS-100 3X9013 Fan Tray

Includes: (1) Brand New Fan Tray w/ Universal Mounting Holes,

- (5) TF-DMS03, 48VDC Fans w/ TTL Tach & 3 Wire Plug,
- (1) Fan Control Board w/ Built in Sensors (no paddles needed), Wiring Labels, Mounting Hardware,
- (1) Wiring Harness w/ Connector, NT3X90AA/AB & NT3X90AF Adapter Cables & Installation Guide

7 Somiodol, 1415/05/14/15/24/14/5/05/11 / taaptol Sablos a motalitation

www.tagcords.com

Telecom Assistance Group

Telephone: (856) 753-8585

VZ ID # 7501 3628

VZB ID # 1095 9500

Fax: (856) 768-7645

150 Cooper Rd. (F-15)